

Cruising Guide to The River Thames and Connecting Waterways 2012-2013





MDL Thames **Marinas**

Penton Hook Marina 2 (01932) 568681

Windsor Marina

☎ (01753) 853911

Bray Marina

T (01628) 623654





Zone 3 East-to-West and Thames

Bray Marina 0

Windsor Marina

Penton Hook Marina

Choose your home berth with MDL on the Thames and enjoy unlimited free visitor berthing

at these great MDL locations

plus

30 additional free visitor nights at our other UK marinas



Introduce your Friends

and earn receaveds

- Unlimited free WiFi
- Fuel at cost
- Discounted boatyard services
- **Exclusive savings and offers**
- Easy budgeting with our 12-month payment plan

To find out more visit www.mdlmarinas.co.uk



Introduction and Contents







As Chairman of BMF Thames Valley, I am immensely proud to introduce the 2012/13 Cruising Guide to the River Thames and its connecting waterways. The Cruising Guide has been jointly produced with the **Environment Agency and is supported by the Port** of London Authority - it provides all the relevant information anyone would need whilst boating on The River Thames and its connecting waterways.

BMF Thames Valley is a Regional Association of the British Marine Federation, the National trade association for the leisure boating industry. BMF Thames Valley represents around 200 businesses that all share a passion for our inland waterways. 2012 is going to be an exciting year on the River Thames with the London 2012 Olympics and the Diamond Jubilee celebrations.

What's new for 2012!

- New map design
- Complete map of navigable River Thames from Lechlade to the Thames Barrier
- Information on the non-tidal Thames Environment Agency
- · Information on the tidal Thames PLA
- A boaters code of conduct Thames MotorBoaters Association
- 2012 cruising guidance

You will still find all the previous useful information such as:

- · Services and facilities guide
- Directory of services
- · Connecting waterways information
- · Points of interest

I hope you use this guide throughout your time on the water and encourage you to make the most of the services on offer from BMF Thames Valley members.

Happy Boating,

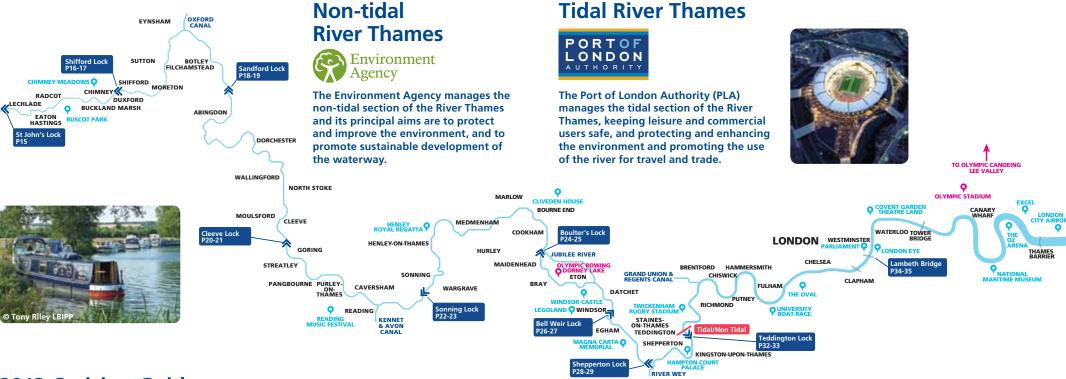
Mike Gates CMM, Chairman

| Introduction | 3 |
|--|-------|
| The River Thames Management | 4-5 |
| Non-tidal River Thames | 7-13 |
| Bridge Heights - Non-tidal River Thame | es 14 |
| St John's Lock - Shifford Lock | 15 |
| Shifford Lock - Sandford Lock | 16-17 |
| Sandford Lock - Benson Lock | 18-19 |
| Cleeve Lock - Sonning Lock | 20-21 |
| Sonning Lock - Boulter's Locks | 22-23 |
| Boulter's Lock - Old Windsor Lock | 24-25 |
| Bell Weir Lock - Shepperton Lock | 26-27 |
| Shepperton Lock - Teddington Lock | 28-29 |
| The Tidal Thames | 30 |
| Tidal Thames Cruising Times | 31 |
| Teddington Lock - Vauxhall Bridge | 32-33 |
| Lambeth Bridge - Thames Barrier | 34-35 |
| Connecting Waterways | 36-37 |
| Boatyards, Marinas and Services A-Z | 41-48 |
| The Gold Anchor Award Scheme | 49 |
| Key to River Map & Lock Services | 51 |
| Discover the River Thames | 52 |

The maps on the following pages show the locations of all BMF **Thames Valley waterside members** on the River Thames, and the services and facilities that are available to boaters. Please refer to the flap inside the back cover of this booklet for a full key.

For more information, please visit www.britishmarine.co.uk/thamesvalley

The River Thames - Who manages the river



2012 Cruising Guidance

Users of the River Thames will need to plan ahead and book early this summer.

From late July to early September 2012, the Olympic and Paralympic rowing and canoeing events will take place at Eton College's Dorney Lake, located adjacent to the River Thames, in Buckinghamshire.

The Environment Agency is working closely with the London Organising Committee of Olympic Games (LOCOG) and Thames Valley Police to achieve a shared ambition of delivering a 'safe and secure' Games.

The river remains open for navigation throughout the games, however there will be some restrictions on the Dorney reach between Boveney and Bray Locks and the whole width of the river may not always be available. All short-stay moorings between these locks will be suspended between July and September 2012. Moorings will only be available at Bray, Windsor and Windsor Racecourse Marinas. Visitor moorings in the Windsor and Maidenhead area are likely to be extremely busy during the games, so we advise you to plan early.

There will be heightened security measures in place during the games and additional visiting boats are expected during this period, please be prepared for some possible minor delays as you enter the nontidal River Thames at Teddington Lock.

Keep up-to-date with what's happening including any restrictions at: **www.environment-agency. qov.uk/thamesolympics2012**

The PLA is working closely with several agencies to ensure all recreational users navigating the Thames and Medway in 2012 experience a safe and enjoyable Olympics.

The tidal Thames is the UK's second biggest port and busiest inland waterway, and the Olympic Games will attract millions of visitors. The tidal Thames cannot accommodate significant numbers of additional, unplanned recreational vessels.

If you are planning to bring a recreational boat to London this summer, it is essential that you pre-book and confirm a mooring before you begin your journey. Mooring and boating facilities are very limited in ports, marinas and inland waterways on or near the tidal River Thames.

If you don't have a confirmed mooring in London, you will be asked to leave the area for your own safety, that of other recreational users and the safety

of commercial shipping. This is regardless of whether you are coming from the sea or through the UK's inland waterway network. You should also be aware that anchoring is not permitted in the Thames above Gravesend and should not be regarded as an alternative to having a confirmed, dedicated mooring.

The Port of London Authority will establish Gatekeeper Patrols in the Gravesend area, and between Teddington and Richmond to support navigational safety and to check that arriving recreational craft have a confirmed mooring to go to; and to monitor the movement of vessels passing directly through the port, which will not require a mooring.

For available moorings visit:

www.whichmarina.co.uk or for general port information, see www.pla.co.uk

5

Boating Holiday Rentals.co.uk







Narrowboats

- The Trent & Mersey
- · 2 8 guests
- · Day hire
- Short breaks
- Holidays
- · All year round

Yachts

- · Sailing in Turkey
- · 2-8 guests
- All inclusive with Skipper
- Holidays

River Cruisers

- Cruise The Thames
- · 2-6 guests
- · Day hire
- Short breaks
- Holidays
- · All year round

Personal service guaranteed, visit our website or call for a chat, about that perfect boating holiday.

01926 844 249

Avante Boat Sales

Boat Sales - specialising in new and quaility used boats www.avanteboatsales.co.uk

Looking to Sell or Looking to Buy 07817 846 914



Boating **Holiday** Rentals.co.uk





Non-tidal River Thames

www.environment-agency.gov.uk/boating



Who manages the River Thames?

The Environment Agency manages the non-tidal River Thames from Cricklade in the Cotswolds to Teddington on the outskirts of London, including the 44 locks. There is much to explore as the River Thames runs through 3 Areas of Outstanding Natural Beauty and some of England's most picturesque towns. To find out more about our service to customers on the non-tidal River Thames, read our customer charter www.environment-agency.gov.uk/thamescustomercharter

Do I need to register my boat?

All boats kept or used on the River Thames (including backwaters and marinas) must be currently registered with the Environment Agency. Visit www.environment-agency. gov.uk/boatregthames for more information.

If you are visiting the River Thames from another waterway for a short period, you are eligible for a visitor registration. You can buy one in advance by post or from a number of River Thames locks during published hours of duty. Visit www.environment-agency.gov. uk/boatregthames for more information.

Hire boat customers should discuss registration with their hire company in advance.

How do I stay safe on the water?

The Environment Agency wants you to enjoy your time on the river; this information will help you to stay safe while using the river.

- We recommend life jackets or buoyancy aids should always be worn, especially by children and non-swimmers. If you're on a hire boat your boatyard will provide them.
- Wear suitable footwear (no flip-flops or high heels) with non-slip soles.

- Children should always be supervised. Know where they are at all times and don't let them sit in positions where a turn, change of speed or wash from another boat could toss them into the water.
- Always use grab rails when moving around the boat, and never run or jump.
- Be careful when passing through low bridges and ensure everyone on board is in a safe position. Some hire boats will not pass under Folly Bridge or Osney Bridge, Oxford – please check with your boatyard.
- Ensure your boat systems (engine, fuel, gas and electrical) are properly maintained and serviced according to manufacturer recommendations.
- Take care when refuelling, especially with petrol (petrol vapour is heavier than air and does not readily disperse if there is a spillage or a leak). Before refuelling, switch off your engine and extinguish all cigarettes and naked flames. Ensure all cooking, heating and lighting appliances are turned off. To ensure the fuel system is not overfilling, monitor the fuel level carefully. Any portable fuel tank connected to an outboard motor must be removed from the boat for filling. Mop up any spillage and ventilate the boat before starting the engine or using naked flames.
- Never go afloat or leave a safe mooring without checking the local conditions.

Extra safety information for hire boaters.

 Your boatyard should supply a skipper's handbook on board your boat, please read it carefully to ensure a safe and trouble-free holiday.

Non-tidal River Thames

www.environment-agency.gov.uk/boating



Any river activity poses a greater risk when there are strong currents, higher river levels or cold weather conditions. Flows can increase even during the summer months – never assume sunny weather means the conditions are not hazardous.

Warning boards may be displayed at locks to inform river users of the conditions. Read the following explanation of what these mean for you. Do not take risks and never underestimate the power of the river.



When these red boards are displayed on lock gates, they advise users of all boats not

to navigate because the strong flows make it difficult and dangerous.

Those in hire boats arriving at a lock where these boards are displayed should stop immediately and contact their hire boat operator to ask their instructions.



When these yellow boards are displayed on lock gates, they **INCREASING** advise users of all **unpowered**

boats not to navigate and users of powered **boats** to find a safe mooring. This is because river flows are likely to strengthen and red boards could be displayed very soon and without warning.



When these yellow boards are displayed on lock gates, they advise users of all **unpowered**

boats not to navigate and users of **powered boats** to navigate with caution.

You can keep up-to-date with river conditions and strong stream warnings in the following ways:

- Call the Environment Agency Floodline on 0845 988 1188 to hear recorded information and advice (select option 1 and when prompted dial 011131).
- Visit the Environment Agency website www.environment-agency.gov.uk/ riverthamesconditions
- Talk to one of the Environment Agency's lock staff who will be able to give advice on local conditions and moorings.

How do I deal with changing river conditions?

If you find yourself in conditions where the Environment Agency advises you to stop navigating, read this section carefully. Remember, not all conditions will be serious enough to require all the measures suggested below.

- **Please** take the advice to stop. Even the most experienced boater can be caught out so think about those who could be put in danger if they have to help you.
- Moor your boat in a safe place, preferably in a marina or at a recognised mooring. Limited space may be available at some locks. Moor against high banks if you can.
- Ensure your mooring lines are fastened to secure fixings such as bollards, rings or even trees. Put out extra lines for additional security and allow enough slack for a further rise in river levels. Do not rely on your own mooring pins/stakes as they might not hold.
- If possible, put extra fendering (e.g. scaffold poles or strong timber posts) between your boat and the bank side to prevent it drifting onto the river bank and becoming caught up when levels drop.

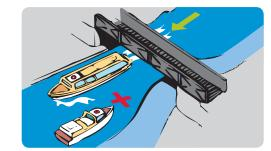
PLEASE REMEMBER YOUR LIFE IS MORE IMPORTANT THAN YOUR BOAT. The Environment Agency is not an emergency service and we are not able to carry out search and rescue or provide supplies to stranded boats.

- Make sure vou have a safe exit ashore from your boat. If not, you should consider returning home or finding alternative accommodation until conditions improve.
- If you are running low on essential supplies or have other safety concerns and are not able to vacate your boat safely, you should treat this as an emergency and dial 999 to ask for evacuation.
- For hire boaters, if you are advised to stop, you MUST call your boatyard and follow their instructions.

What are the rules of navigation for all boats?

Obey the rules of navigation and byelaws, available online at www.environmentagency.gov.uk/boatingbyelaws

- Stay within the main river channel and follow all directional arrows. If you navigate away from the marked channel (e.g. up backwaters or weir streams) you risk running aground and damaging the boat.
- Steer on the right where it is safe and practical. Remember even when you have right of way it's your responsibility to avoid collision.
- Avoid turning your boat near bridges, bends and locks. Do not turn across the bows of oncoming boats; wait until it is safe.
- Near bridges or sharp bends, boats going upstream must give way to boats coming downstream.



- Always take care when overtaking and keep clear of other boats
- Keep a sharp look out at all times for any hazards, taking action when necessary. If in doubt, slow down or STOP.
- Respect warning signs. It is dangerous and illegal to interfere with weir gates and sluices. In an emergency call 999.
- Obey River Thames short stay mooring requirements, you can download a helpful fact sheet for more information www.environment-agency.gov.uk/ thamesmoorings
- Hire boats should not navigate between the hours of sunset and sunrise without permission from the hire boat operator and only if fitted with the correct navigation lights.

What is the speed limit?

The maximum speed for powered boats upstream of Teddington is 8 kilometres per hour (approx. 5 mph or a fast walking pace) over the bed of the river. Unlike a car, a boat will not 'stop in seconds' so needs a longer stopping time.

- Accidents occur more frequently at high speed, particularly from wash. Keep a check on your wash; it is often sensible to stop briefly to allow it to settle to an acceptable level.
- Wash will increase when travelling in convoy, even at a slow speed. Do not travel in a convoy if the wash created is too great.
- Do not let time rule your journey. It is an offence to navigate without care and caution, or in a manner likely to endanger the safety of others, the banks of the river or moored boats.

THINK AHEAD AND **SLOW DOWN TO AVOID ACCIDENTS**

Non-tidal River Thames

www.environment-agency.gov.uk/boating

What equipment do I need to have onboard?

We recommend you carry the following equipment aboard your boat, stream conditions can change while you are afloat so it is important you and your boat are prepared by following these guidelines:

- Fire extinguishers must be carried. The number and size needed depends on the size of the boat (for details see www.boatsafetyscheme.com)
- A horn or whistle must be fitted to all motor boats.
- An anchor is your lifeline carry at least one, preferably two. You may need to use them if your engine or steering gear fails. Your anchor should always be accessible. When anchoring with chain cable, use at least three times the depth of water. If using synthetic warp, use about five times the depth.
- Carry a first aid box, have some basic first aid knowledge and learn how to cope in an emergency.



- Bilge pumps or balers for emptying water from your boat should be carried.
- You should have at least two mooring lines (front and back). The minimum length should be 7 metres. Keep extra ropes on board for more secure mooring.
- Carry a life jacket or buoyancy aid for every person on board.
- Keep supplies of long-life provisions and plenty of drinking water on board.
- Keep your fuel tanks topped up.
- Empty your toilet holding tanks regularly.
 It may also be useful to keep a portable chemical toilet on board.
- Keep a fully charged mobile telephone on board if possible.

Are there lock keepers to help me?

Yes, there are trained, helpful and friendly staff on duty at locks to maintain the lock site and help boaters. When they are not available to help, blue 'self service' signs are displayed.

How do I stay safe at locks?

- In narrow lock cuts, please remember some boats draw up to 1.2 metres (4 feet) or more and might not be able to manoeuvre quickly.
- When waiting for a lock, form an orderly queue at the lay-by moorings as near to the lock as possible. Queue jumping is bad mannered – it arouses ill feeling and can cause confusion and delays entering the lock
- Once the lock is full, any remaining boats should move forward along the lay-by to ensure those waiting in the channel (perhaps in difficult conditions) can moor at the back of the queue.
- Obey the lock keeper's instructions. For both safety and efficiency reasons they may not necessarily instruct boats to enter the lock in strict order of arrival.
- Always bring your boat to a complete standstill using reverse gear – not the ropes.
- Never jump from the boat onto the lay-by or lock side – this is the most likely cause of an accident and the easiest to avoid.
- Please don't throw your lines directly at lock staff, pass them.
- Stop your engine once the boat is moored in the lock. Turn off radios and other music or noise.
- Use both bow and stern lines (not just a central line), pass them around the bollards and keep hold of them. When water is rising or falling in the lock, adjust your lines to keep them fairly taut. Make sure your boat does not become caught up as the lock is emptying.

- Coil lines ready for use and do not let them trail in the water, as they may get wrapped around your propeller. Tangled lines also cause problems, especially if needed in a hurry.
- Never wrap a rope round any part of your body and keep hands and fingers away from bollards or cleats.
- Do not fend off with hands, feet or boat hooks.
- Do not open fuel tanks or strike matches.
- Do not moor upstream of the vertical white line on the lock wall or your boat may be damaged.
- Be aware of bollards, steps and other tripping hazards.
- Do not run on the lock side or allow others to run.
- Keep children under close supervision.
- Take your time and pay attention while going through the lock.
- Please keep dogs on your boat, or on a lead whilst passing through the lock.

- Lock keepers' hours of duty are displayed at locks and on the website at www. environment-agency.gov.uk/thameslocks
- When the locks are unattended, you may work them yourself, at your own risk. Many locks have power making them easier to operate; the operating instructions are displayed at the lock.

If you are operating the lock yourself, follow these guidelines:

- Read and understand the operating instructions before you start.
- Stay close to the sluice controls whilst the sluices are in operation.
- Lock gates must always be properly closed before slowly opening the sluices to fill or empty the lock. After use, leave the lock empty and the gates shut, as in many cases there is a public right of way over the gates.
- In an emergency you should close all sluices before dealing with the situation.
- Emergency contact details are displayed at each lock.

What are the maximum dimensions for boats?

This table shows the maximum recommended boat dimensions, in metres (m), for sections of the River Thames. Boating customers also need to be aware of bridge heights and lock dimension information, for details visit **www.environment-agency.gov.uk/riverthames**

| Length (m) | Beam (m) | Draught (m) | | | | |
|------------|---|--|--|--|--|--|
| | Normally suitable for small boats only (for example canoes), subject to river conditions. | | | | | |
| 30.5 | 4 | 0.9 | | | | |
| 33.5 | 5 | 1.2 | | | | |
| 37 | 5 | 1.3 | | | | |
| 54 | 7 | 1.7 | | | | |
| 53 | 6 | 2 | | | | |
| | Normally suita canoes), subje 30.5 33.5 37 54 | Normally suitable for small bo canoes), subject to river condi 30.5 4 33.5 5 5 5 5 7 7 | | | | |

Non-tidal River Thames

www.environment-agency.gov.uk/boating

Where can I moor?

If you keep, or mainly use your boat on the River Thames you should have a base mooring.

There is a good choice of public short stay moorings for boaters to use while cruising the river. Unless signs state otherwise you are only allowed to moor for a maximum period of 24 hours and may have to pay a charge at some sites.

- Always respect private rights and, when in doubt, obtain permission from the owner of the bank before mooring up.
- Place mooring stakes well back from the bank edge and make sure they do not cause a hazard to passers-by.
- Gaps between boats are wasteful so please share rings or posts where possible.
- Moor alongside other boats where possible to maximise mooring space.
- You may land on or embark from the towpath, but there is no right to moor up to private towpath property without the landowners' consent.

When stopping overnight or leaving your boat for any considerable time, do not moor in shallow water or with a tight rope or chain as water levels may fluctuate by as much as 1 metre in a few hours. If the level drops and your boat is beached or moored in shallow water, it may be damaged. If the level rises, and mooring ropes or chains are tight, your boat may take on water, be pulled under or break free.

For more information on the availability of long or short stay moorings, visit www.environment-agency.gov.uk/thamesmoorings

Where can I launch a small boat?

There are a number of slipways and launching sites for small boats along the River Thames.

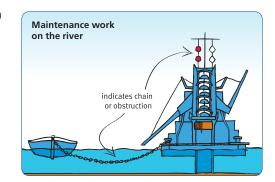
Some are at boatyards and available for a charge during working hours only whilst others are free and accessible at all times.

For more information about moorings and slipways go to **www.environment-agency. gov.uk/thamesslipways**

Maintenance work on the river

When maintenance work is carried out on the river, it may be necessary to moor plant and barges where they might present a hazard; always try to anticipate the unexpected.

- A diver's flag (International Code Flag A) indicates that divers are in the water.
- Yellow buoys mark dredgers' anchors. Slow down and navigate past the dredger on the side showing two all-round GREEN lights or two white diamonds in a vertical line. Two all-round RED lights or two RED balls in a vertical line mark the side where chains and other obstructions may exist.
- Allow plenty of room for tugs and barges to manoeuvre in lock cuts and other narrow channels. Laden barges need deep water and may swing wide on bends. Take care not to pass between a tug and its tow. A tug with a tow may display a flashing amber light.
- For information about river works and any lock closures, call our Floodline on 0845 988 1188 (select option 1 and when prompted dial 011132).



Will there be any obstructions on my journey?

Marking obstructions

The diagram below shows the system of marking for shoals and other obstructions on the River Thames.

The four shapes of top marks used – can, triangle, sphere and two spheres – are shown, together with directions for passing them safely when going upstream. When going downstream the reverse applies.

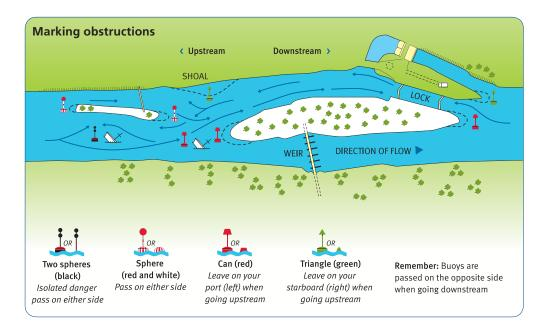
 Wrecks or other obstructions in midstream are marked by an isolated danger buoy, which may be passed on any side. Where they must be passed on a particular side the appropriate can or triangle top marks will be used.

- In all cases boats should pass well clear of a marking buoy.
- A large RED disk usually means the navigation arch of a bridge is closed.

Note: The Environment Agency is not responsible for marking obstructions that lie outside the navigation channel. You must proceed with particular caution when approaching any bank or if you leave the main navigation channel.

Overhead cables

In open stretches below Oxford, cables are usually 12 metres (40 feet) above summer water level – allow 4 metres (13 feet). If in doubt lower your masts or aerials. Take particular care in locks, lock cuts, back waters and reaches above Oxford, where cables may be much lower.



For more detailed information about boating on the River Thames visit **www.environment-agency.gov.uk/boating**



13

Bridge Heights - Non-tidal River Thames

St John's Lock -Shifford Lock



The information on bridge heights on the Non-tidal Thames has been supplied by the Environment Agency. For information on Tidal Thames Bridge heights, please contact The Port of London Authority www.pla.co.uk



| 2 St John's Bridge | D. J. J. | Linetin | | L. setten | | | | |
|---|----------|-------------------------------|------|-----------|----|---------------------------------|------|--------|
| 2 St John's Bridge | | Location | | | | Location | | |
| 3 Bloomers Hole Footbridge 3.50 11'6" 41 Sonning Bridge 4.32 14'2' 4 Eaton Footbridge 2.97 9'9" 42 Shiplake Railway Bridge 5.43 17'1 5 Radcot Bridge 4.27 14'0" 44 Hurley Upper Towpath Bridge 3.98 13'1 7 Tadpole Bridge 4.52 14'10" 45 Hurley Upper Towpath Bridge 3.98 13'1 7 Tadpole Bridge 3.71 12'2" 46 Temple Bridge 6.26 20'6 7 20'8 20'6 20' | 1 | Halfpenny Bridge, Lechlade | 4.73 | 15'6" | 39 | Caversham Bridge | 4.57 | 15'0" |
| 4 Eaton Footbridge 2.97 9'9" 42 Shiplake Railway Bridge 5.43 17'11' 5 Radcot Bridge 3.45 11'4" 43 Henley Bridge 4.34 14'3 14'0" 44 Hurley Upper Towpath Bridge 3.98 13'7 17'10' 45 Hurley Upper Towpath Bridge 3.98 13'7 17'10' 45 Hurley Upper Towpath Bridge 3.98 13'7 18'10' 45 Hurley Upper Towpath Bridge 4.39 14'5 12'2" 46 Temple Bridge 6.26 20'6 19 Shifford Lock Cut Bridge 3.61 12'0" 47 Marlow Bridge 3.86 12'8 10' Newbridge 3.50 11'6" 48 Marlow Bridge 3.86 12'8 11' Hart's Footbridge 3.21 10'9" 49 Bourne End Railway Bridge 4.62 15'2 13' Oxford Western-by-pass Bridge 4.11 13'6" 51 Cookham Bridge 4.62 15'2 13' Oxford Western-by-pass Bridge 4.11 13'6" 51 Cookham Bridge 5.26 17'3 13 Oxford Western-by-pass Bridge 4.11 13'6" 52 Boulters Lock Bridge 5.26 17'3 15 Medley Footbridge 3.05 10'1" 53 Maidenhead Bridge 5.26 17'3 16 Osney Railway Bridge 3.55 11'8" 54 Maidenhead Bridge 5.66 18'7 16' Osney Railway Bridge 3.55 11'8" 54 Maidenhead Railway Bridge 7.77 25'6 18'R Road Bridge 3.71 12'2" 56 Summerleaze Bridge 7.70 24'0 Windsor Bypass Bridge 6.25 20'6 Summerleaze Bridge 7.70 24'0 Windsor Bridge 5.03 16'6" 59 Windsor Bridge 5.04 11'3 13'6" 61 Victoria Bridge 5.94 19'6 62 Abingdon Bridge 4.40 13'2 15'8 Abingdon Bridge 5.03 16'6" 60 Black Pott's Railway Bridge 5.94 19'6 62 Culham Lock Cut Bridge 4.40 13'2 15'8 Abingdon Bridge 5.26 17'3 15'8 Abingdon Bridge | 2 | St John's Bridge | 4.22 | 13'10" | 40 | Reading Bridge | 5.38 | 17'8" |
| 5 Radcot Bridge 3.45 11'4" 43 Henley Bridge 4.34 14'3 6 Old Man's Footbridge 4.27 14'0" 44 Hurley Lower Towpath Bridge 3.98 13'1 7 Tadpole Bridge 4.52 14'10" 45 Hurley Lower Towpath Bridge 4.39 14'5 8 Tenfoot Footbridge 3.71 12'2" 46 Temple Bridge 6.26 20'6 9 Shifford Lock Cut Bridge 3.50 11'6" 48 Marlow Bridge 3.86 12'8 10 Newbridge 3.27 10'9" 49 Bourne End Railway Bridge 4.22 15'6 12 Swinford Bridge 4.41 13'6" 50 Cookham Bridge 4.62 15'2 13 Oxford Western-by-pass Bridge 4.51 52 Boulters Lock Bridge 3.81 12'6 14 Godstow Bridge 2.56 8'5" 52 Boulters Lock Bridge 5.26 17'3 15 Medley Footbridge 3.05 | 3 | Bloomers Hole Footbridge | 3.50 | 11'6" | 41 | Sonning Bridge | 4.32 | 14'2" |
| 6 Old Man's Footbridge 4.27 14'0" 44 Hurley Upper Towpath Bridge 3.98 13'1' 7 Tadpole Bridge 4.52 14'10" 45 Hurley Lower Towpath Bridge 4.39 14'5 8 Tenfoot Footbridge 3.71 12'2" 46 Temple Bridge 6.26 20'6 9 Shifford Lock Cut Bridge 3.66 12'0" 47 Marlow Bridge 3.86 12'8 10 Newbridge 3.50 11'6" 48 Marlow Brypass Bridge 6.02 19'9 11 Hart's Footbridge 3.27 10'9" 49 Bourne End Railway Bridge 4.72 15'6 12 Swinford Bridge 4.49 14'9" 50 Cookham Lock Cut Bridge 3.81 12'6 13 Oxford Western-by-pass Bridge 4.11 13'6" 51 Cookham Lock Cut Bridge 3.81 12'6 14 Godstow Bridge 2.26 7'6" 52 Boulters Lock Bridge 3.81 12'6 15 <t< td=""><td>4</td><td>Eaton Footbridge</td><td>2.97</td><td>9'9"</td><td>42</td><td>Shiplake Railway Bridge</td><td>5.43</td><td>17′10″</td></t<> | 4 | Eaton Footbridge | 2.97 | 9'9" | 42 | Shiplake Railway Bridge | 5.43 | 17′10″ |
| 7 Tadpole Bridge 4.52 14'10" 45 Hurley Lower Towpath Bridge 4.39 14'5 8 Tenfoot Footbridge 3.71 12'2" 46 Temple Bridge 6.26 20'6 9 Shifford Lock Cut Bridge 3.66 12'0" 47 Marlow Bridge 3.86 12'8 10 Newbridge 3.50 11'6" 48 Marlow Bridge 6.02 19'8 11 Hart's Footbridge 4.49 14'9" 49 Bourne End Railway Bridge 4.72 15'6 12 Swinford Bridge 4.49 14'9" 50 Cookham Bridge 4.62 15'2 13 Oxford Western-by-pass Bridge 4.11 13'6" 51 Cookham Bridge 3.81 12'6 14 Godstow Bridge 2.56 8'5" 52 Boulters Lock Bridge 5.26 17'3 15 Medley Footbridge 3.05 10'1" 53 Maidenhead Bridge 5.66 18'2 17 Osney Railway Bridge <td< td=""><td>5</td><td>Radcot Bridge</td><td>3.45</td><td>11'4"</td><td>43</td><td>Henley Bridge</td><td>4.34</td><td>14'3"</td></td<> | 5 | Radcot Bridge | 3.45 | 11'4" | 43 | Henley Bridge | 4.34 | 14'3" |
| 8 Tenfoot Footbridge 3.71 12'2" 46 Temple Bridge 6.26 20'6 9 Shifford Lock Cut Bridge 3.66 12'0" 47 Marlow Bryass Bridge 3.86 12'8 10 Newbridge 3.50 11'6" 48 Marlow Bryass Bridge 6.02 19'5 11 Hart's Footbridge 3.27 10'9" 49 Bourne End Railway Bridge 4.72 15'6 12 Swinford Bridge 4.49 14'9" 50 Cookham Bridge 4.62 15'2 13 Oxford Western-by-pass Bridge 4.11 13'6" 51 Cookham Lock Cut Bridge 3.81 12'8 14 Godstow Bridge 2.56 8'5" 52 Boulters Lock Bridge 5.66 18'7 15 Medley Footbridge 3.05 10'1" 53 Maidenhead Bridge 5.66 18'7 16 Osney Railway Bridge 3.28 11'8" 55 M4 Motorway Bridge 7.77 25'6 18 Road Bridge | 6 | Old Man's Footbridge | 4.27 | 14'0" | 44 | Hurley Upper Towpath Bridge | 3.98 | 13′1″ |
| 9 Shifford Lock Cut Bridge 3.66 12'0" 47 Marlow Bridge 3.86 12'8 10 Newbridge 3.50 11'6" 48 Marlow Bridge 6.02 19'9 11 Hart's Footbridge 3.27 10'9" 49 Bourne End Railway Bridge 4.72 15'6 12 Swinford Bridge 4.49 14'9" 50 Cookham Bridge 4.62 15'2 13 Oxford Western-by-pass Bridge 4.11 13'6" 51 Cookham Lock Cut Bridge 5.26 17'3 14 Godstow Bridge 2.56 8'5" 52 Boulters Lock Bridge 5.26 17'3 15 Medley Footbridge 3.05 10'1" 53 Maidenhead Bridge 5.66 18'7 16 Osney Bridge 2.28 7'6" 54 Maidenhead Bridge 9.80 32'2 17 Osney Railway Bridge 3.55 11'8" 55 M4 Motorway Bridge 7.77 25'6 18 Road Bridge 3.71 12'2" 56 Summerleaze Bridge 7.70 24'0 19 Grandpont Bridge 3.12 10'3" 58 Windsor Railway Bridge 6.25 20'6 20 Folly Bridge 3.12 10'3" 58 Windsor Bridge 5.41 17'9 21 Donnington Bridge 5.03 16'6" 59 Windsor Bridge 5.41 17'9 22 Isis Bridge 5.03 16'6" 60 Black Pott's Railway Bridge 5.94 19'6 23 Kennington Railway Bridge 4.80 15'9" 62 Albert Bridge 5.99 18'8 24 Nuneham Railway Bridge 4.24 13'1" 63 Old Windsor Lock Cut Bridge 5.99 18'8 25 Abingdon Bridge 4.24 13'1" 63 Old Windsor Lock Cut Bridge 5.99 18'8 26 Culham Lock Cut Bridge 4.06 13'4" 66 Staines Railway Bridge 5.94 19'6 28 Appleford Railway Bridge 4.06 13'4" 66 Staines Railway Bridge 5.94 19'6 29 Clifton Lockcut Bridge 4.06 13'4" 67 M3 Motorway Bridge 5.94 19'6 29 Clifton Lockcut Bridge 5.00 16'5" 70 Desborough Channel Upper Bridge 5.82 19'1 30 Clifton Hampden Bridge 5.00 16'5" 71 Walton Bridge 5.92 19'5 31 Day's Footbridge 5.00 16'5" 71 Walton Bridge 5.92 19'5 32 Mallingford Bridge 5.00 16'5" 71 Walton Bridge 5.92 19'5 33 Wallingford Bridge 5.00 16'5" 71 Walton Bridge 5.92 19'5 34 Wallingford Bridge 5.15 16'11" 74 Kingston Bridge 5.92 19'5 35 Moulsford Railway Bridge 6.69 22'10" 75 Kingston Railway Bridge 6.81 22'4 | 7 | Tadpole Bridge | 4.52 | 14'10" | 45 | Hurley Lower Towpath Bridge | 4.39 | 14′5″ |
| 10 Newbridge 3.50 11/6" 48 Marlow Bypass Bridge 6.02 19/9" 11 Hart's Footbridge 3.27 10/9" 49 Bourne End Railway Bridge 4.72 15/6 15/6 15/6 | 8 | Tenfoot Footbridge | 3.71 | 12'2" | 46 | Temple Bridge | 6.26 | 20'6" |
| 11 Hart's Footbridge 3.27 10'9" 49 Bourne End Railway Bridge 4.72 15'6 12 Swinford Bridge 4.49 14'9" 50 Cookham Bridge 4.62 15'2 13 Oxford Western-by-pass Bridge 4.11 13'6" 51 Cookham Lock Cut Bridge 3.81 12'6 14 Godstow Bridge 2.56 8'5" 52 Boulters Lock Bridge 5.26 17'3 15 Medley Footbridge 3.05 10'1" 53 Maidenhead Bridge 5.66 18'7 16 Osney Bridge 3.55 11'8" 54 Maidenhead Railway Bridge 5.66 18'7 17 Osney Railway Bridge 3.71 12'2" 56 Summerleaze Bridge 7.77 25'6 18 Road Bridge 3.71 12'2" 56 Summerleaze Bridge 7.20 20'6 19 Grandpont Bridge 3.12 10'3" 58 Windsor Railway Bridge 5.41 17'9 20 Folly Bridge <td>9</td> <td>Shifford Lock Cut Bridge</td> <td>3.66</td> <td>12'0"</td> <td>47</td> <td>Marlow Bridge</td> <td>3.86</td> <td>12'8"</td> | 9 | Shifford Lock Cut Bridge | 3.66 | 12'0" | 47 | Marlow Bridge | 3.86 | 12'8" |
| 12 Swinford Bridge 4.49 14'9" 50 Cookham Bridge 4.62 15'2 13 Oxford Western-by-pass Bridge 4.11 13'6" 51 Cookham Lock Cut Bridge 3.81 12'6 14 Godstow Bridge 2.56 8'5" 52 Boulters Lock Bridge 5.26 17'3 15 Medley Footbridge 3.05 10'1" 53 Maidenhead Bridge 5.66 18'7 16 Osney Railway Bridge 3.55 11'8" 54 Maidenhead Railway Bridge 9.80 32'2 17 Osney Railway Bridge 3.51 11'8" 55 M4 Motorway Bridge 7.30 24'0 18 Road Bridge 3.71 12'2" 56 Summerleaze Bridge 7.30 24'0 19 Grandpont Bridge 3.12'10'3" 58 Windsor Railway Bridge 4.21'10'3" 58 Windsor Railway Bridge 4.01'13'2 58 Windsor Bridge 4.01'13'2 59 Windsor Bridge 4.01'13'2 59 Windsor Bridge 5.04'13' | 10 | Newbridge | 3.50 | 11'6" | 48 | Marlow Bypass Bridge | 6.02 | 19'9" |
| 13 Oxford Western-by-pass Bridge 4.11 13'6" 51 Cookham Lock Cut Bridge 3.81 12'6 14 Godstow Bridge 2.56 8'5" 52 Boulters Lock Bridge 5.26 17'3 15 Medley Footbridge 3.05 10'1" 53 Maidenhead Bridge 5.66 18'7 16 Osney Bridge 2.28 7'6" 54 Maidenhead Bridge 9.80 32'2 17 Osney Railway Bridge 3.55 11'8" 55 M4 Motorway Bridge 7.70 25'6 18 Road Bridge 3.71 12'2" 56 Summerleaze Bridge 7.30 24'0 20 Folly Bridge 3.12 10'3" 58 Windsor Bypass Bridge 5.21 17'9 21 Donnington Bridge 5.03 16'6" 59 Windsor Bypass Bridge 5.41 17'9 22 Isis Bridge 5.03 16'6" 59 Windsor Bypass Bridge 5.94 19'6 21 Donnington Bridge | 11 | Hart's Footbridge | 3.27 | 10'9" | 49 | Bourne End Railway Bridge | 4.72 | 15'6" |
| 14 Godstow Bridge 2.56 8'5" 52 Boulters Lock Bridge 5.26 17'3 15 Medley Footbridge 3.05 10'1" 53 Maidenhead Bridge 5.66 18'7 16 Osney Bridge 2.28 7'6" 54 Maidenhead Railway Bridge 9.80 32'2 17 Osney Railway Bridge 3.55 11'8" 55 M4 Motorway Bridge 7.77 25'6 18 Road Bridge 3.71 12'2" 56 Summerleaze Bridge 7.30 24'0 19 Grandpont Bridge 3.91 12'10" 57 Windsor Bypass Bridge 6.25 20'6 20 Folly Bridge 3.12 10'3" 58 Windsor Railway Bridge 5.41 17'9 21 Donnington Bridge 5.03 16'6" 59 Windsor Bridge 4.01 13'2' 22 Isis Bridge 5.03 16'6" 60 Black Pott's Railway Bridge 5.94 19'6 23 Kennington Railway Bridge | 12 | Swinford Bridge | 4.49 | 14'9" | 50 | Cookham Bridge | 4.62 | 15'2" |
| 15 Medley Footbridge 3.05 10'1" 53 Maidenhead Bridge 5.66 18'7 16 Osney Bridge 2.28 7'6" 54 Maidenhead Railway Bridge 9.80 32'2 17 Osney Railway Bridge 3.55 11'8" 55 M4 Motorway Bridge 7.77 25'6 18 Road Bridge 3.71 12'2" 56 Summerleaze Bridge 7.30 24'0 19 Grandpont Bridge 3.91 12'10" 57 Windsor Bypass Bridge 6.25 20'6 20 Folly Bridge 3.12 10'3" 58 Windsor Railway Bridge 5.41 17'9 21 Donnington Bridge 5.03 16'6" 59 Windsor Bridge 4.01 13'2' 22 Isis Bridge 5.03 16'6" 60 Black Pott's Railway Bridge 5.94 19'6 23 Kennington Railway Bridge 4.80 15'9" 62 Albert Bridge 5.69 18'8 25 Abingdon Bridge < | 13 | Oxford Western-by-pass Bridge | 4.11 | 13'6" | 51 | Cookham Lock Cut Bridge | 3.81 | 12'6" |
| 16 Osney Bridge 2.28 7'6" 54 Maidenhead Railway Bridge 9.80 32'2 17 Osney Railway Bridge 3.55 11'8" 55 M4 Motorway Bridge 7.77 25'6 18 Road Bridge 3.71 12'2" 56 Summerleaze Bridge 7.30 24'0 19 Grandpont Bridge 3.91 12'10" 57 Windsor Bypass Bridge 6.25 20'6 20 Folly Bridge 3.12 10'3" 58 Windsor Bridge 5.41 17'9 21 Donnington Bridge 5.03 16'6" 60 Black Pott's Railway Bridge 4.01 13'2 22 Isis Bridge 5.03 16'6" 60 Black Pott's Railway Bridge 5.94 19'6 23 Kennington Railway Bridge 4.11 13'6" 61 Victoria Bridge 5.94 19'6 24 Nuneham Railway Bridge 4.80 15'9" 62 Albert Bridge 5.69 18'8'8 25 Abingdon Bridge | 14 | Godstow Bridge | 2.56 | 8′5″ | 52 | Boulters Lock Bridge | 5.26 | 17′3″ |
| 17 Osney Railway Bridge 3.55 11'8" 55 M4 Motorway Bridge 7.77 25'6 18 Road Bridge 3.71 12'2" 56 Summerleaze Bridge 7.30 24'0 19 Grandpont Bridge 3.91 12'10" 57 Windsor Bypass Bridge 6.25 20'6 20 Folly Bridge 3.12 10'3" 58 Windsor Bridge 5.41 17'9 21 Donnington Bridge 5.03 16'6" 59 Windsor Bridge 4.01 13'2 22 Isis Bridge 5.03 16'6" 60 Black Pott's Railway Bridge 5.94 19'6 23 Kennington Railway Bridge 4.80 15'9" 62 Albert Bridge 5.69 18'8 24 Nuneham Railway Bridge 4.80 15'9" 62 Albert Bridge 5.69 18'8 25 Abingdon Bridge 4.24 13'11" 63 Old Windsor Lock Cut Bridge 5.69 18'8 27 Culham Lock Cut Bridge | 15 | Medley Footbridge | 3.05 | 10'1" | 53 | Maidenhead Bridge | 5.66 | 18'7" |
| 18 Road Bridge 3.71 12'2" 56 Summerleaze Bridge 7.30 24'0' 19 Grandpont Bridge 3.91 12'10" 57 Windsor Bypass Bridge 6.25 20'6 20 Folly Bridge 3.12 10'3" 58 Windsor Bypass Bridge 5.41 17'9 21 Donnington Bridge 5.03 16'6" 59 Windsor Bridge 4.01 13'2 22 Isis Bridge 5.03 16'6" 60 Black Pott's Railway Bridge 5.94 19'6 23 Kennington Railway Bridge 4.80 15'9" 62 Albert Bridge 5.69 18'8 24 Nuneham Railway Bridge 4.80 15'9" 62 Albert Bridge 5.69 18'8 25 Abingdon Bridge 4.24 13'11" 63 Old Windsor Lock Cut Bridge 4.34 14'9" 26 Culham Lock Cut Bridge 3.78 12'5" 64 Runnymede (M25) Bridge 7.01 23'0 27 Culham Road Brid | 16 | Osney Bridge | 2.28 | 7′6″ | 54 | Maidenhead Railway Bridge | 9.80 | 32'2" |
| 19 Grandpont Bridge 3.91 12'10" 57 Windsor Bypass Bridge 6.25 20'6 20 Folly Bridge 3.12 10'3" 58 Windsor Railway Bridge 5.41 17'9 21 Donnington Bridge 5.03 16'6" 59 Windsor Bridge 4.01 13'2 22 Isis Bridge 5.03 16'6" 60 Black Pott's Railway Bridge 5.94 19'6 23 Kennington Railway Bridge 4.80 15'9" 62 Albert Bridge 5.69 18'8 24 Nuneham Railway Bridge 4.24 13'11" 63 Old Windsor Lock Cut Bridge 5.69 18'8 25 Abingdon Bridge 4.24 13'11" 63 Old Windsor Lock Cut Bridge 7.01 23'0 26 Culham Lock Cut Bridge 3.78 12'5" 64 Runnymede (M25) Bridge 7.01 23'0 27 Culham Road Bridge 4.04 14'9" 65 Staines Bridge 5.94 19'6 28 <td< td=""><td>17</td><td>Osney Railway Bridge</td><td>3.55</td><td>11′8″</td><td>55</td><td>M4 Motorway Bridge</td><td>7.77</td><td>25'6"</td></td<> | 17 | Osney Railway Bridge | 3.55 | 11′8″ | 55 | M4 Motorway Bridge | 7.77 | 25'6" |
| 20 Folly Bridge 3.12 10'3" 58 Windsor Railway Bridge 5.41 17'9 21 Donnington Bridge 5.03 16'6" 59 Windsor Bridge 4.01 13'2 22 Isis Bridge 5.03 16'6" 60 Black Pott's Railway Bridge 5.94 19'6 23 Kennington Railway Bridge 4.11 13'6" 61 Victoria Bridge 6.17 20'3 24 Nuneham Railway Bridge 4.80 15'9" 62 Albert Bridge 5.69 18'8 25 Abingdon Bridge 4.24 13'11" 63 Old Windsor Lock Cut Bridge 4.34 14'3 26 Culham Lock Cut Bridge 3.78 12'5" 64 Runnymede (M25) Bridge 7.01 23'0 27 Culham Road Bridge 4.49 14'9" 65 Staines Bridge 5.94 19'6 28 Appleford Railway Bridge 3.96 13'0" 66 Staines Railway Bridge 6.60 21'4 30 Clif | 18 | Road Bridge | 3.71 | 12'2" | 56 | Summerleaze Bridge | 7.30 | 24'0" |
| 21 Donnington Bridge 5.03 16'6" 59 Windsor Bridge 4.01 13'2' 22 Isis Bridge 5.03 16'6" 60 Black Pott's Railway Bridge 5.94 19'6 23 Kennington Railway Bridge 4.11 13'6" 61 Victoria Bridge 5.94 19'6 24 Nuneham Railway Bridge 4.80 15'9" 62 Albert Bridge 5.69 18'8 25 Abingdon Bridge 4.24 13'11" 63 Old Windsor Lock Cut Bridge 4.34 14'3 26 Culham Lock Cut Bridge 3.78 12'5" 64 Runnymede (M25) Bridge 7.01 23'0 27 Culham Road Bridge 4.49 14'9" 65 Staines Bridge 5.94 19'6 28 Appleford Railway Bridge 3.96 13'0" 66 Staines Railway Bridge 6.40 21'0 29 Clifton Lockcut Bridge 4.06 13'4" 67 M3 Motorway Bridge 5.82 19'1 31 < | 19 | Grandpont Bridge | 3.91 | 12′10″ | 57 | Windsor Bypass Bridge | 6.25 | 20'6" |
| 22 Isis Bridge 5.03 16'6" 60 Black Pott's Railway Bridge 5.94 19'6 23 Kennington Railway Bridge 4.11 13'6" 61 Victoria Bridge 5.94 19'6 24 Nuneham Railway Bridge 4.80 15'9" 62 Albert Bridge 5.69 18'8 25 Abingdon Bridge 4.24 13'11" 63 Old Windsor Lock Cut Bridge 4.34 14'3 26 Culham Lock Cut Bridge 3.78 12'5" 64 Runnymede (M25) Bridge 7.01 23'0 27 Culham Road Bridge 4.49 14'9" 65 Staines Bridge 5.94 19'6 28 Appleford Railway Bridge 3.96 13'0" 66 Staines Bridge 6.40 21'0 29 Clifton Lockcut Bridge 4.06 13'4" 67 M3 Motorway Bridge 6.50 21'4 30 Clifton Hampden Bridge 4.64 15'3" 69 Desborough Channel Upper Bridge 5.18 17'0 32 </td <td>20</td> <td>Folly Bridge</td> <td>3.12</td> <td>10'3"</td> <td>58</td> <td>Windsor Railway Bridge</td> <td>5.41</td> <td>17′9″</td> | 20 | Folly Bridge | 3.12 | 10'3" | 58 | Windsor Railway Bridge | 5.41 | 17′9″ |
| 23 Kennington Railway Bridge 4.11 13'6" 61 Victoria Bridge 6.17 20'3 24 Nuneham Railway Bridge 4.80 15'9" 62 Albert Bridge 5.69 18'8 25 Abingdon Bridge 4.24 13'11" 63 Old Windsor Lock Cut Bridge 4.34 14'3 26 Culham Lock Cut Bridge 3.78 12'5" 64 Runnymede (M25) Bridge 7.01 23'0 27 Culham Road Bridge 4.49 14'9" 65 Staines Bridge 5.94 19'6 28 Appleford Railway Bridge 3.96 13'0" 66 Staines Railway Bridge 6.40 21'0 29 Clifton Lockcut Bridge 4.06 13'4" 67 M3 Motorway Bridge 6.50 21'4 30 Clifton Hampden Bridge 4.64 15'3" 68 Chertsey Bridge 5.82 19'1 31 Day's Footbridge 4.64 15'3" 69 Desborough Channel Upper Bridge 5.18 17'0 32< | 21 | Donnington Bridge | 5.03 | 16'6" | 59 | Windsor Bridge | 4.01 | 13'2" |
| 24 Nuneham Railway Bridge 4.80 15'9" 62 Albert Bridge 5.69 18'8' 25 Abingdon Bridge 4.24 13'11" 63 Old Windsor Lock Cut Bridge 4.34 14'3 26 Culham Lock Cut Bridge 3.78 12'5" 64 Runnymede (M25) Bridge 7.01 23'0 27 Culham Road Bridge 4.49 14'9" 65 Staines Bridge 5.94 19'6 28 Appleford Railway Bridge 3.96 13'0" 66 Staines Railway Bridge 6.40 21'0 29 Clifton Lockcut Bridge 4.06 13'4" 67 M3 Motorway Bridge 6.50 21'4 30 Clifton Hampden Bridge 4.64 15'3" 68 Chertsey Bridge 5.82 19'1 31 Day's Footbridge 4.64 15'3" 69 Desborough Channel Upper Bridge 5.18 17'0 32 Shillingford Bridge 5.00 16'5" 71 Walton Bridge 5.56 18'3 34 | 22 | Isis Bridge | 5.03 | 16'6" | 60 | Black Pott's Railway Bridge | 5.94 | 19'6" |
| 25 Abingdon Bridge 4.24 13'11" 63 Old Windsor Lock Cut Bridge 4.34 14'3' 26 Culham Lock Cut Bridge 3.78 12'5" 64 Runnymede (M25) Bridge 7.01 23'0' 27 Culham Road Bridge 4.49 14'9" 65 Staines Bridge 5.94 19'6' 28 Appleford Railway Bridge 4.06 13'4" 66 Staines Railway Bridge 6.40 21'0' 29 Clifton Lockcut Bridge 4.06 13'4" 67 M3 Motorway Bridge 6.50 21'4' 30 Clifton Hampden Bridge 4.64 15'3" 68 Chertsey Bridge 5.82 19'1' 31 Day's Footbridge 4.64 15'3" 69 Desborough Channel Upper Bridge 5.18 17'0' 32 Shillingford Bridge 5.00 16'5" 70 Desborough Channel Lower Bridge 5.18 17'0' 33 Wallingford Bridge 5.00 16'5" 71 Walton Bridge 5.94 19'6' | 23 | Kennington Railway Bridge | 4.11 | 13'6" | 61 | Victoria Bridge | 6.17 | 20′3″ |
| 26 Culham Lock Cut Bridge 3.78 12'5" 64 Runnymede (M25) Bridge 7.01 23'0' 27 Culham Road Bridge 4.49 14'9" 65 Staines Bridge 5.94 19'6 28 Appleford Railway Bridge 3.96 13'0" 66 Staines Railway Bridge 6.40 21'0 29 Clifton Lockcut Bridge 4.06 13'4" 67 M3 Motorway Bridge 6.50 21'4 30 Clifton Hampden Bridge 4.64 15'3" 68 Chertsey Bridge 5.82 19'1 31 Day's Footbridge 4.64 15'3" 69 Desborough Channel Upper Bridge 5.18 17'0 32 Shillingford Bridge 5.00 16'5" 70 Desborough Channel Lower Bridge 5.18 17'0 33 Wallingford Bridge 5.00 16'5" 71 Walton Bridge 5.56 18'3 34 Wallingford By-pass Bridge 5.10 16'9" 72 Sunbury Lock Cut Bridge 5.94 19'6 | 24 | Nuneham Railway Bridge | 4.80 | 15′9″ | 62 | Albert Bridge | 5.69 | 18'8" |
| 27 Culham Road Bridge 4.49 14'9" 65 Staines Bridge 5.94 19'6 28 Appleford Railway Bridge 3.96 13'0" 66 Staines Railway Bridge 6.40 21'0 29 Clifton Lockcut Bridge 4.06 13'4" 67 M3 Motorway Bridge 6.50 21'4 30 Clifton Hampden Bridge 4.64 15'3" 68 Chertsey Bridge 5.82 19'1 31 Day's Footbridge 4.64 15'3" 69 Desborough Channel Upper Bridge 5.18 17'0 32 Shillingford Bridge 5.00 16'5" 70 Desborough Channel Lower Bridge 5.18 17'0 33 Wallingford Bridge 5.00 16'5" 71 Walton Bridge 5.56 18'3 34 Wallingford By-pass Bridge 5.10 16'9" 72 Sunbury Lock Cut Bridge 5.94 19'6 35 Moulsford Railway Bridge 6.60 21'8" 73 Hampton Court Bridge 5.92 19'5 | 25 | Abingdon Bridge | 4.24 | 13′11″ | 63 | Old Windsor Lock Cut Bridge | 4.34 | 14'3" |
| 28 Appleford Railway Bridge 3.96 13'0" 66 Staines Railway Bridge 6.40 21'0 29 Clifton Lockcut Bridge 4.06 13'4" 67 M3 Motorway Bridge 6.50 21'4 30 Clifton Hampden Bridge 4.09 13'5" 68 Chertsey Bridge 5.82 19'1 31 Day's Footbridge 4.64 15'3" 69 Desborough Channel Upper Bridge 5.18 17'0 32 Shillingford Bridge 5.00 16'5" 70 Desborough Channel Lower Bridge 5.18 17'0 33 Wallingford Bridge 5.00 16'5" 71 Walton Bridge 5.56 18'3 34 Wallingford By-pass Bridge 5.10 16'9" 72 Sunbury Lock Cut Bridge 5.94 19'6 35 Moulsford Railway Bridge 6.60 21'8" 73 Hampton Court Bridge 5.92 19'5 36 Goring Bridge 5.15 16'11" 74 Kingston Bridge 7.29 23'1 | 26 | Culham Lock Cut Bridge | 3.78 | 12′5″ | 64 | Runnymede (M25) Bridge | 7.01 | 23'0" |
| 29 Clifton Lockcut Bridge 4.06 13'4" 67 M3 Motorway Bridge 6.50 21'4" 30 Clifton Hampden Bridge 4.09 13'5" 68 Chertsey Bridge 5.82 19'1 31 Day's Footbridge 4.64 15'3" 69 Desborough Channel Upper Bridge 5.18 17'0 32 Shillingford Bridge 5.00 16'5" 70 Desborough Channel Lower Bridge 5.18 17'0 33 Wallingford Bridge 5.00 16'5" 71 Walton Bridge 5.56 18'3 34 Wallingford By-pass Bridge 5.10 16'9" 72 Sunbury Lock Cut Bridge 5.94 19'6 35 Moulsford Railway Bridge 6.60 21'8" 73 Hampton Court Bridge 5.92 19'5 36 Goring Bridge 5.15 16'11" 74 Kingston Bridge 7.29 23'1 37 Gatehampton Railway Bridge 6.81 22'10" 75 Kingston Railway Bridge 6.81 22'4 | 27 | Culham Road Bridge | 4.49 | 14′9″ | 65 | Staines Bridge | 5.94 | 19'6" |
| 30 Clifton Hampden Bridge 4.09 13'5" 68 Chertsey Bridge 5.82 19'1 31 Day's Footbridge 4.64 15'3" 69 Desborough Channel Upper Bridge 5.18 17'0 32 Shillingford Bridge 5.26 17'3" 70 Desborough Channel Lower Bridge 5.18 17'0 33 Wallingford Bridge 5.00 16'5" 71 Walton Bridge 5.56 18'3 34 Wallingford By-pass Bridge 5.10 16'9" 72 Sunbury Lock Cut Bridge 5.94 19'6 35 Moulsford Railway Bridge 6.60 21'8" 73 Hampton Court Bridge 5.92 19'5 36 Goring Bridge 5.15 16'11" 74 Kingston Bridge 7.29 23'1 37 Gatehampton Railway Bridge 6.96 22'10" 75 Kingston Railway Bridge 6.81 22'4 | 28 | Appleford Railway Bridge | 3.96 | 13'0" | 66 | Staines Railway Bridge | 6.40 | 21′0″ |
| 31 Day's Footbridge 4.64 15'3" 69 Desborough Channel Upper Bridge 5.18 17'0 32 Shillingford Bridge 5.26 17'3" 70 Desborough Channel Lower Bridge 5.18 17'0 33 Wallingford Bridge 5.00 16'5" 71 Walton Bridge 5.56 18'3 34 Wallingford By-pass Bridge 5.10 16'9" 72 Sunbury Lock Cut Bridge 5.94 19'6 35 Moulsford Railway Bridge 6.60 21'8" 73 Hampton Court Bridge 5.92 19'5 36 Goring Bridge 5.15 16'11" 74 Kingston Bridge 7.29 23'1 37 Gatehampton Railway Bridge 6.96 22'10" 75 Kingston Railway Bridge 6.81 22'4 | 29 | Clifton Lockcut Bridge | 4.06 | 13'4" | 67 | M3 Motorway Bridge | 6.50 | 21'4" |
| 32 Shillingford Bridge 5.26 17'3" 70 Desborough Channel Lower Bridge 5.18 17'0" 33 Wallingford Bridge 5.00 16'5" 71 Walton Bridge 5.56 18'3 34 Wallingford By-pass Bridge 5.10 16'9" 72 Sunbury Lock Cut Bridge 5.94 19'6 35 Moulsford Railway Bridge 6.60 21'8" 73 Hampton Court Bridge 5.92 19'5 36 Goring Bridge 5.15 16'11" 74 Kingston Bridge 7.29 23'1 37 Gatehampton Railway Bridge 6.96 22'10" 75 Kingston Railway Bridge 6.81 22'4 | 30 | Clifton Hampden Bridge | 4.09 | 13′5″ | 68 | Chertsey Bridge | 5.82 | 19′1″ |
| 33 Wallingford Bridge 5.00 16'5" 71 Walton Bridge 5.56 18'3 34 Wallingford By-pass Bridge 5.10 16'9" 72 Sunbury Lock Cut Bridge 5.94 19'6 35 Moulsford Railway Bridge 6.60 21'8" 73 Hampton Court Bridge 5.92 19'5 36 Goring Bridge 5.15 16'11" 74 Kingston Bridge 7.29 23'1 37 Gatehampton Railway Bridge 6.96 22'10" 75 Kingston Railway Bridge 6.81 22'4 | 31 | Day's Footbridge | 4.64 | 15′3″ | 69 | Desborough Channel Upper Bridge | 5.18 | 17′0″ |
| 34 Wallingford By-pass Bridge 5.10 16'9" 72 Sunbury Lock Cut Bridge 5.94 19'6 35 Moulsford Railway Bridge 6.60 21'8" 73 Hampton Court Bridge 5.92 19'5 36 Goring Bridge 5.15 16'11" 74 Kingston Bridge 7.29 23'1 37 Gatehampton Railway Bridge 6.96 22'10" 75 Kingston Railway Bridge 6.81 22'4 | 32 | Shillingford Bridge | 5.26 | 17′3″ | 70 | Desborough Channel Lower Bridge | 5.18 | 17′0″ |
| 35 Moulsford Railway Bridge 6.60 21'8" 73 Hampton Court Bridge 5.92 19'5 36 Goring Bridge 5.15 16'11" 74 Kingston Bridge 7.29 23'1 37 Gatehampton Railway Bridge 6.96 22'10" 75 Kingston Railway Bridge 6.81 22'4 | 33 | Wallingford Bridge | 5.00 | 16′5″ | 71 | Walton Bridge | 5.56 | 18′3″ |
| 36 Goring Bridge 5.15 16'11" 74 Kingston Bridge 7.29 23'1 37 Gatehampton Railway Bridge 6.96 22'10" 75 Kingston Railway Bridge 6.81 22'4 | 34 | Wallingford By-pass Bridge | 5.10 | 16'9" | 72 | Sunbury Lock Cut Bridge | 5.94 | 19'6" |
| 37 Gatehampton Railway Bridge 6.96 22'10" 75 Kingston Railway Bridge 6.81 22'4 | 35 | Moulsford Railway Bridge | 6.60 | 21′8″ | 73 | Hampton Court Bridge | 5.92 | 19'5" |
| | 36 | Goring Bridge | 5.15 | 16′11″ | 74 | Kingston Bridge | 7.29 | 23′11″ |
| 38 Whitchurch Bridge 4.14 13'7" 76 Teddington Lock Cut Bridge 5.58 18'4 | 37 | Gatehampton Railway Bridge | 6.96 | 22′10″ | 75 | Kingston Railway Bridge | 6.81 | 22'4" |
| | 38 | Whitchurch Bridge | 4.14 | 13′7″ | 76 | Teddington Lock Cut Bridge | 5.58 | 18'4" |

Lechlade

This small market town is the furthest navigable upstream point of the Thames. Set in an area of outstanding natural beauty at the southern edge of the Cotswolds, Lechlade gets its name from the River Leach, which joins the Thames nearby.

www.lechladeonthames.co.uk





| Lock Name | | e to next vnstream | Time to lock downstream at 8kph/5mph* |
|----------------|------|-----------------------|---|
| St John's Lock | 1.85 | 1.15 | 15 |
| Buscot Lock | 5.37 | 3.34 | 41 |
| Grafton Lock | 2.98 | 1.85 | 23 |
| Radcot Lock | 4.23 | 2.63 | 32 |
| Rushey Lock | 6.92 | 4.30 | 52 |
| Shifford Lock | 7.63 | 4.74 | 58 |

^{*}Time to Lock Downstream - Journey times are calculated based upon a downstream speed of 8km/5mph. Journey times may vary and will be higher for upstream journeys.

and long views, explore this wonderfully remote part of the Thames! Chimney Meadows Nature Reserve is a nationally-acclaimed, 250-hectare wildflower meadow that provides vital refuge for wading and ground-nesting birds including curlew, snipe and reed bunting.

www.astonoxon.com



For the purposes of clarity, only the main bridges are shown on the following map pages.

Shifford Lock - Sandford Lock

Eynsham

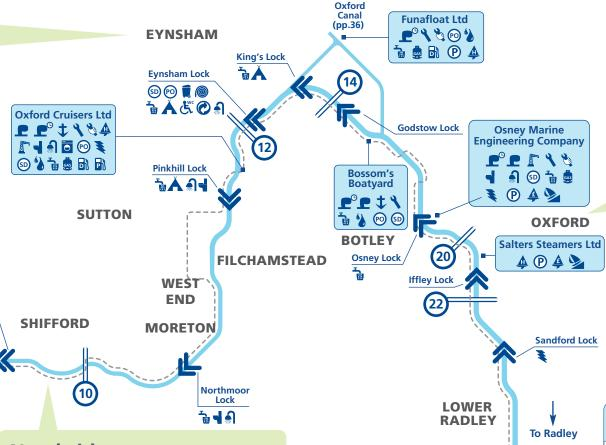
As the river slowly winds its way along the base of the Wytham Hills, it passes Eynsham. The village was once an important crossing on the Thames and its origins date back to Saxon times. Today, it retains much of its medieval heritage and is home to Eynsham Hall, a Grade II listed Manor house. It also marks the start of the Oxford Canal.



Shifford Lock

AF@4A

To Lechlade





Oxford

Oxford is famous the world over for its University and place in history, and has been an established town since the 9th century. Also known as The City of Dreaming Spires, it has been a home to royalty and scholars for over 800 years.

www.visitoxfordandoxfordshire.com

| Lock Name | Distance lock dow | to next Instream | Time to lock downstream at 8kph/5mph* |
|--------------|----------------------|---------------------|---|
| Shifford | 7.63km | 4.74mi | 58 mins |
| Northmoor | 6.21km | 3.86mi | 47 mins |
| Pinkhill | 2.38km | 1.48mi | 18 mins |
| Eynsham | 4.37km | 2.71mi | 33 mins |
| King's | 1.81km | 1.13mi | 14 mins |
| Godstow | 3.87km | 2.40mi | 30 mins |
| Osney | 3.73km | 2.32mi | 28 mins |
| Iffley | 2.70km | 1.68mi | 21 mins |
| Sandford | 7.38km | 4.58mi | 56 mins |

*Time to Lock Downstream - Journey times are calculated based upon a downstream speed of 8km/5mph. Journey times may vary and will be higher for upstream journeys.

17

Newbridge

Newbridge is a popular berth for refreshments with a pub on either bank, and strong historical connections. Built over 600 years ago by monks, the bridge is claimed by some to be the oldest bridge over the Thames. During the English Civil War, the Battle of Newbridge was fought on the banks of the river - the roundheads attempted to cross the river and surround Oxford.

Sandford Lock -Benson Lock

Abingdonon-Thames

Abingdon-on-Thames is one of the oldest continuously inhabited settlements in England. The traditions of the past are very much alive in Abingdon, with its Annual Michaelmas Fair. Runaway Fair and its custom of Bun Throwing from the roof of the 17th Century County Hall to celebrate important events.

www.visitabingdon.co.uk

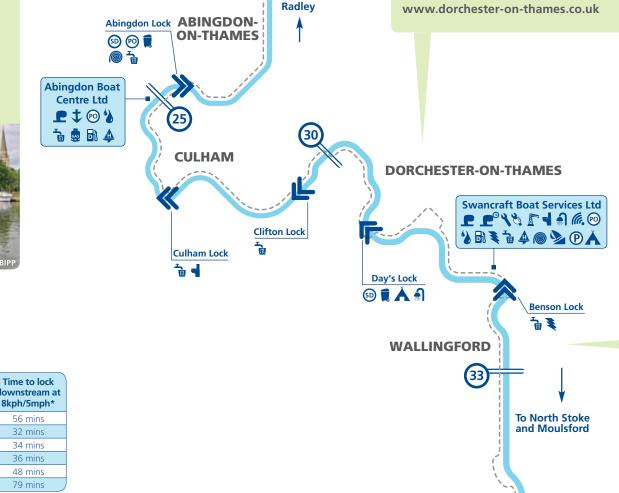


Dorchester-on-Thames

This historic village sits at the junction of the rivers Thame and Thames - it is an ideal starting point for exploring the beautiful surrounding countryside. If you are looking for something different to do, nearby Day's Lock hosts the World pooh sticks championships every spring.

www.dorchester-on-thames.co.uk





To Lower

Sandford Lock



Wallingford

Wallingford is an attractive town that dates back to Caesar's time, but more recently it was home to the world-famous crime writer, Agatha Christie, who took inspiration for stories such as Miss Marple. It is also the location for the TV series Midsomer Murders.

www.wallingford.co.uk

Lock Distance to next downstream at Name lock downstream 8kph/5mph* 56 mins Sandford 7.38km 4.58mi 4.15km Abingdon 2.58mi 32 mins Culham 4.52km 2.72mi 34 mins Clifton 4.80km 3.07mi 36 mins Day's 6.37km 3.96mi 48 mins Benson 10.46km 6.50mi 79 mins

*Time to Lock Downstream - Journey times are calculated based upon a downstream speed of 8km/5mph. Journey times may vary and will be higher for upstream journeys.

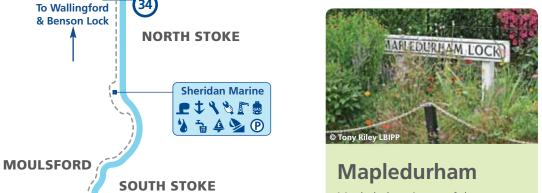
Cleeve Lock - Sonning Lock



Goring

This pretty town sits between the Chilterns and the Berkshire Downs within a designated Area of Outstanding Natural Beauty. It is also the site of the ancient tradition of the Swan Uppers. In July, rowing skiffs manned by the Vintners' and Dyers' City of London livery companies arrive – the Swan Uppers have been charged for hundreds of years with counting the swans between Sunbury and Abingdon.

www.goring-on-thames.co.uk



The Thames Electric

Launch Co.

483

36 GORING

PANGBOURNE

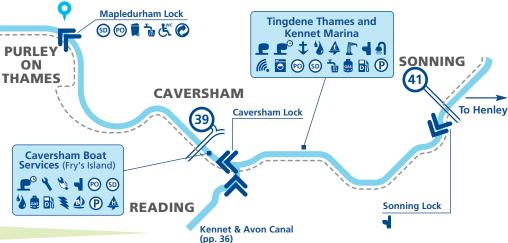
Mapledurham is one of the most picturesque spots on the Thames with views of Mapledurham House and the last working mill, which still produces stone-ground flour.

www.mapledurham.co.uk/index.php



*Time to Lock Downstream - Journey times are calculated based upon a downstream speed of 8km/5mph. Journey times may vary and will be higher for upstream journeys.





Reading

Goring Lock

STREATLEY

Whitchurch Lock

BEALE PARK

Cleeve Lock

Reading is now one of the largest towns in the UK with an energetic atmosphere to match – it hosts one of the biggest and longest running music festivals in the UK, The Reading Festival.

www.livingreading.co.uk/visit.html



Sonning Lock -Boulter's Lock



Henley-on-Thames

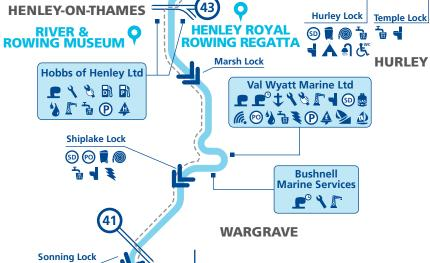
Henley nestles in a beautiful Chiltern valley surrounded by green fields and wooded hills with wonderful views of the Thames Valley. As well as hosting its annual Royal Regatta, Henley also attracts some of the world's top entertainers to music festivals including the Henley Festival of Music & Arts and the Rewind Festival.

www.henley-on-thames.org





HURLEY



To Caversham

Hambleden


Glass only

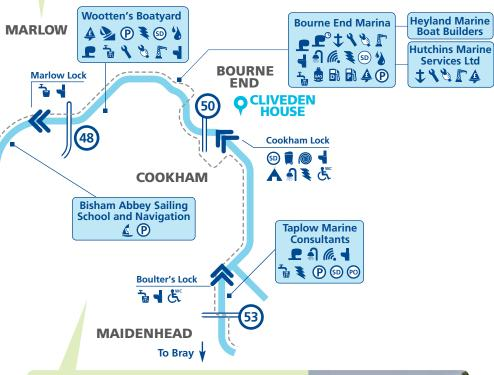
Lock

Marlow

This charming market town is clustered around the river - It's graceful suspension bridge, the flowing weir, the spire of the church and the famous Complete Angler Hotel make this the perfect place to enjoy everything the river has to offer.

www.marlowtown.co.uk






Cookham & Cliveden

As the river snakes past Cookham, the beechwoods rise steeply and you will see the Cliveden Estate. A country retreat on a grand scale, it was once the glittering hub of society; visited by virtually every British Monarch since George I.

www.nationaltrust.org.uk/cliveden/



Boulter's Lock - Old Windsor Lock

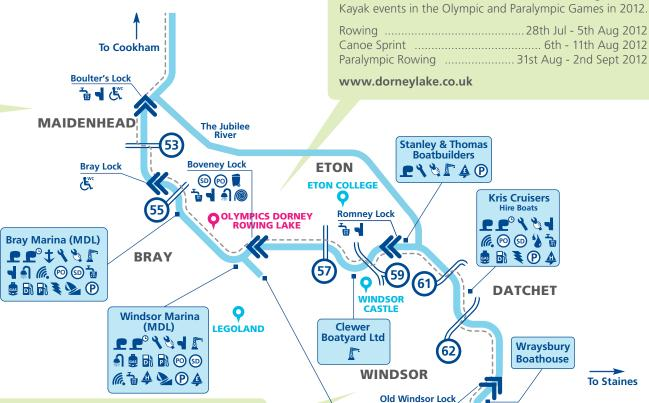


Maidenhead

Located on the banks of the Thames, Maidenhead is an ancient town with a history going back to early Saxon times, and this bustling town is now a centre of rowing excellence.

www.maidenhead.net





Dorney Lake & The 2012 Olympics

Dorney Lake is a modern world-class rowing and canoeing centre near Windsor. It is the venue for the Rowing and



Cruising past the racecourse and Eton's meadows, the royal town of Windsor comes into view. Everything in Windsor revolves around the castle, a royal residence for over 900 years, and the changing of the guard is a highlight. This popular historic town's other attractions include the Theatre Royal, Windsor Great Park, The Savill Garden, Ascot Racecourse, Royal Windsor Racecourse and excellent shopping, bars and restaurants.

www.windsor.gov.uk

| Lock Name | | to next Instream | Time to lock downstream at 8kph/5mph* |
|--------------|--------|---------------------|---|
| Boulter's | 3.43km | 2.13mi | 26 mins |
| Bray | 5.10km | 3.17mi | 39 mins |
| Boveney | 3.75km | 2.33mi | 29 mins |
| Romney | 4.83km | 3.00mi | 37 mins |
| Old Windsor | 4.94km | 2.92mi | 36 mins |

^{*}Time to Lock Downstream - Journey times are calculated based upon a downstream speed of 8km/5mph. Journey times may vary and will be higher for upstream journeys.

25

EGHAM

Tinadene Windsor

Racecourse Marina

FT&/tal

A (6.00 to 10 to 1

B B PA

Bell Weir Lock -Shepperton Lock

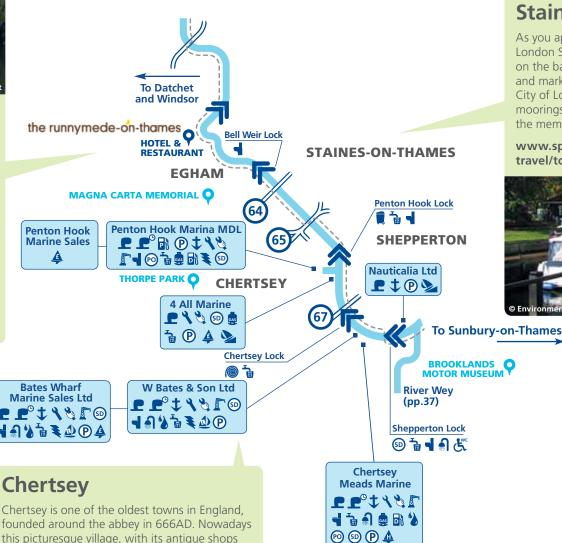


Runnymede

This historic water-meadow alongside the Thames makes a great place to moor up and enjoy a stroll or reflect on world history. It was here in 1215 that the Magna Carta was sealed - this charter laid down the foundations of much of our current common and constitutional law as well as Parliament. The meadows are also overlooked by the Commonwealth Air Forces Memorial and the Kennedy Memorial, an acre of England given to the American people.

www.nationaltrust.org.uk/runnymede

Chertsey Meadows



Staines-on-Thames

As you approach Staines Bridge you might glimpse the London Stone from which Staines said to derive its name on the bankside. This was originally placed here in 1285 and marks the former western limited jurisdiction of the City of London over the River Thames. There are public moorings at the landing stage near the Town Hall and the memorial Gardens.

www.spelthorne.gov.uk/leisure/lei_tourism_ travel/tourism/lei towns villages.htm#staines



Time to lock Lock Distance to next downstream at Name lock downstream 8kph/5mph* Bell Weir 4.33km 2.84mi 35 mins Penton Hook 3.13km 1.95mi 24 mins Chertsey 3.32km 2.06mi 25 mins Shepperton 4.75km 2.95mi 36 mins

*Time to Lock Downstream - Journey times are calculated based upon a downstream speed of 8km/5mph. Journey times may vary and will be higher for upstream journeys.

Chertsey

founded around the abbey in 666AD. Nowadays this picturesque village, with its antique shops and restaurants, hosts an annual country fair dating back to 1883 and is home to Thorpe Park, the UK's leading theme park.

www.visitsurrey.com/destinations/townsand-villages/chertsey-p195951

Shepperton Lock - Teddington Lock

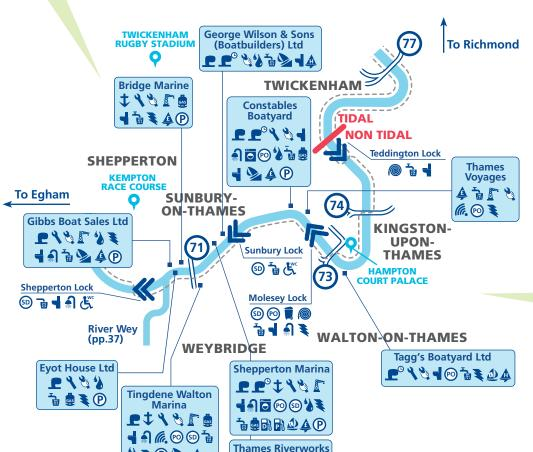
Sunbury-on-Thames

The ancient Bronze Age riverside settlement now forms an attractive leafy suburb of London. Sunbury is the home of the London Irish Rugby Club and just to the east lies Kempton Park Racecourse, which stages both National Hunt and Flat racing.

www.touruk.co.uk/surrey/Sunbury-on-Thames.htm

% **₹** P 🌭 🛕





Piling Ltd

Kingston-upon-Thames

Kingston-upon-Thames was once the coronation place of Saxon Kings (902 -978) and marked the beginning of Jerome K Jerome's Three Men in a Boat. Today, this busy market town has developed into a major shopping and entertainment hub although it retains much of its original charm.

www.kingston.gov.uk/leisure/tourism



| Lock Name | | to next Instream | Time to lock downstream at 8kph/5mph* |
|--------------|--------|---------------------|---|
| Shepperton | 4.75km | 2.95mi | 36 mins |
| Sunbury | 4.79m | 2.98mi | 36 mins |
| Molesey | 7.74km | 4.81mi | 59 mins |
| Teddington | 0.39km | 0.24mi | 3 mins |

*Time to Lock Downstream - Journey times are calculated based upon a downstream speed of 8km/5mph. Journey times may vary and will be higher for upstream journeys.

Hampton Court

Hampton Court is the site of one of only two surviving palaces owned by Henry VIII. Today, the palace is a major UK tourist attraction and the site of the annual Hampton Court Palace Festival and Hampton Court Flower Show.

www.hrp.org.uk/HamptonCourtPalace



The Tidal Thames



The Port of London Authority (PLA) is the harbour and navigational authority for the tidal Thames below Teddington, through to the Thames Estuary. The PLA's primary role is the management of navigation and promoting the safe use of the tidal Thames. It also maintains and operates the half-tide lock at Richmond.

Although we oversee the running of Britain's second biggest port and busiest inland waterway, we also take pride in a river that's a centre of excellence for rowing; a home to around 70 leisure craft clubs; facilities and marinas; an iconic destination for visiting boats; and host to 50 sporting events every year. We believe passionately in a Thames that's accessible for all responsible river users, and we work closely with commercial, recreational, community and amenity groups to make this happen. The river is our most precious asset; we want you to enjoy it to the full - in safety.

In order to support the safe use of the River, we make a great deal of information available to the recreational users; including guides, charts, navigational advice, tidal information, videos as well as details of our local rules and regulations. In addition to the main PLA website at www.pla.co.uk, we also maintain a dedicated website for recreational users at www.boatingonthethames.co.uk. All told, a substantial amount of information, advice and guidance is available, both in hard copy and through our websites.

In addition, we produce an annual Recreational Users Guide - in sheet form, on waterproof paper, which can be obtained free of charge from our main offices at Gravesend, our London office, the Harbour Service patrol or the lock foreman at Richmond Lock.



Contact:

Port of London Authority

London River House, Royal Pier Road, Gravesend, Kent DA12 2BG Tel. +44 (0)1474 562200 Fax. +44 (0)1474 562281

Vessel Traffic Services (VTS) Enquiries
Port Control Centre, Gravesend

+44 (0)1474 562215

Thames Barrier Navigation Control

Woolwich

+44 (0)20 8855 0315

Tidal Thames Cruising Times between Bridges

Time to Bridge Downstream - Journey times are calculated based upon a downstream speed of 8km/5mph. Journey times may vary and will be higher for upstream journeys.



31

| Bridge No. | Bridge Name | Distance to next Bridge (Mi) downstream | Distance to next Bridge (Km) downstream | Time to bridge downstream at 5mph - 8kph |
|---------------|--------------------------|---|---|--|
| 77 | Richmond Bridge | 0.30 | 0.49 | 3mins |
| 78 | Richmond Railway Bridge | 0.03 | 0.04 | 1 min |
| 79 | Twickenham Bridge | 2.31 | 3.72 | 31 mins |
| 80 | Kew Bridge | 0.35 | 0.56 | 4 mins |
| 81 | Kew Railway Bridge | 0.76 | 1.23 | 10 mins |
| 82 | Chiswick Bridge | 0.67 | 1.08 | 8 mins |
| 83 | Barnes Railway Bridge | 1.58 | 2.54 | 20 mins |
| 84 | Hammersmith Bridge | 1.52 | 2.44 | 19 mins |
| 85 | Putney Bridge | 0.14 | 0.23 | 1 min |
| 86 | Fulham Railway Bridge | 0.85 | 1.37 | 11 mins |
| 87 | Wandsworth Bridge | 0.63 | 1.01 | 8 mins |
| 88 | Battersea Railway Bridge | 0.56 | 0.90 | 7 mins |
| 89 | Battersea Road Bridge | 0.23 | 0.37 | 3 mins |
| 90 | Albert Bridge | 0.64 | 1.03 | 12 mins |
| 91 | Chelsea Bridge | 0.09 | 0.15 | 1 min |
| 92 | Victoria Railway Bridge | 0.85 | 1.37 | 10 mins |
| 93 | Vauxhall Bridge | 0.44 | 0.70 | 6 mins |
| 94 | Lambeth Bridge | 0.38 | 0.62 | 5 mins |
| 95 | Westminster Bridge | 0.32 | 0.51 | 4 mins |
| 96 | Charing Cross Bridge | 0.20 | 0.32 | 2 mins |
| 97 | Waterloo Bridge | 0.49 | 0.79 | 6 mins |
| 98 | Blackfriars Road Bridge | 0.22 | 0.36 | 3 mins |
| 99 | Millennium Footbridge | 0.17 | 0.27 | 2 mins |
| 100 | Southwark Bridge | 0.08 | 0.13 | 1 min |
| 101 | Cannon St Railway Bridge | 0.16 | 0.25 | 2 mins |
| 102 | London Bridge | 0.32 | 0.52 | 4 mins |
| 103 | Tower Bridge | 7.08 | 11.38 | 84 mins |
| 104 | Thames Flood Barrier | - | - | - |

For information on Tidal Thames Bridge heights, please contact The Port of London Authority: www.pla.co.uk

Teddington Lock - Vauxhall Bridge

Putney

This fascinating area of London is home to a number of attractions, including Craven Cottage (home to Fulham Football Club), the London Wetlands centre and the grand Harrods Depository building.

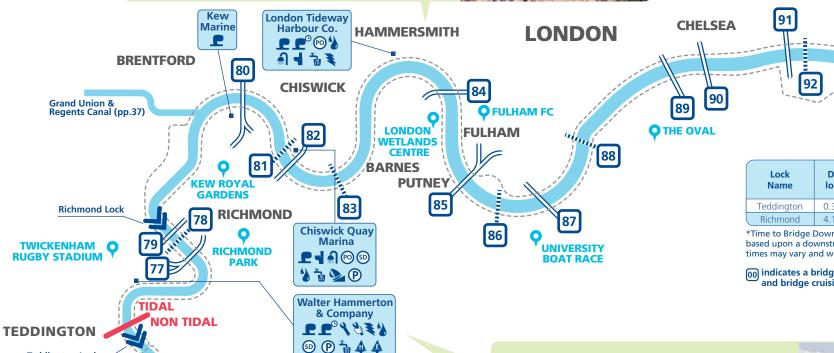
www.putneysw15.com

KINGSTON-

UPON-THAMES



PARK



Lock Name Distance to next lock downstream Time to lock downstream at 8kph/5mph* Teddington 0.39km 0.24mi 3 mins Richmond 4.16km 2.59mi 36 mins

To Westminster

*Time to Bridge Downstream - Journey times are calculated based upon a downstream speed of 8km/5mph. Journey times may vary and will be higher for upstream journeys.

(00) indicates a bridge position. For a full list of bridges and bridge cruising times, please refer to page 31.

Teddington Lock

Teddington Lock is the first and largest lock on the Thames, and marks the point that the Thames becomes non-tidal and tidal.

To Walton

Teddington Lock

Hire boats should not proceed beyond this point without the permission of the hire company.



Richmond

Richmond is one of London's most attractive boroughs, and has been a favourite retreat of royalty, the rich and the famous for hundreds of years. With beautiful royal parks, historic houses such as Kew Gardens and Syon House, theatres, museums and galleries rich with exhibits and a town centre bursting with shops and restaurants, Richmond rivals anywhere in London.

www.visitrichmond.co.uk



Lambeth Bridge - Thames Barrier

Westminster

Historically a part of Middlesex, Westminster has been the seat of the government of England for almost a thousand years. This area contains a large concentration of London's historic and prestigious landmarks and visitor attractions, including the Palace of Westminster, Buckingham Palace, Westminster Abbey and Westminster Cathedral.

www.visitlondon.com






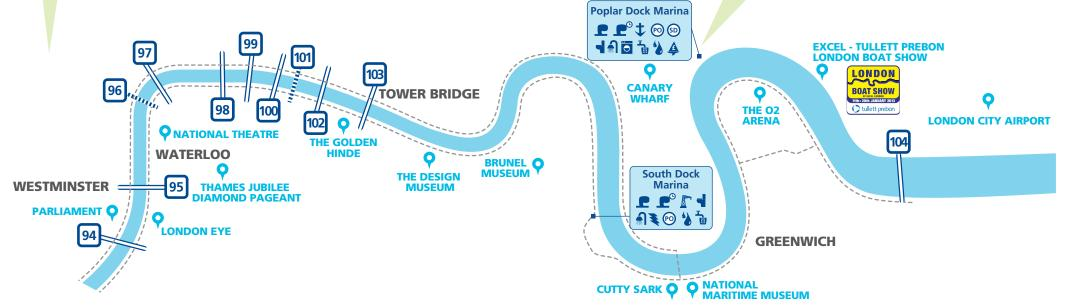
OLYMPIC STADIUM

Canary Wharf

This area once formed part of the busiest port in the world. Today, Canary Wharf is one of the UK's main financial centres - visitors can explore the old docks and numerous shops and restaurants whilst absorbing the atmosphere and marvelling London's tallest buildings.

www.canarywharf.com/visitus





To Chelsea

Greenwich & National Maritime Museum

Discover 500 years of Britain's encounters with the world at sea. The National Maritime Museum (NMM), forms part of the maritime Greenwich world heritage site that also incorporates the royal Observatory and the 17th-century Queen's House.

www.rmg.co.uk



(00) indicates a bridge position. For a full list of bridges and bridge cruising times, please refer to page 31.

35

Connecting Waterways

Oxford Canal

The picturesque Oxford Canal meanders slowly from Oxford to Coventry through 77 miles of classic scenery, much of which has barely changed in centuries.

It was briefly the principal waterway from London to the Midlands, but was superseded by the more direct Grand Union Canal. Consequently, the Oxford Canal has escaped large-scale development and few towns have sprung up on its banks.

The southern section is particularly charming and remains largely unaltered.

www.waterscape.com/canals-and-rivers/oxford-canal



Waterside Services

| Funafloat Ltd | | L o 4 | 8 | 60 | 4 | | GAS | B) . | 4 (| P |
|------------------------------|---------|--------------|----------|-----------|---|-----|-----|------|------------|---|
| Osney Marine Engineering Co. | P P 4 % | | ₽ | (SD) | ā | GAS | Ŧ (| | 4 | P |

Kennet & Avon Canal

The Kennet & Avon Canal weaves through spectacular scenery between the Thames and the Bristol Avon, as natural rolling landscapes of the Cotswolds give way to the World Heritage Site of Bath.

The route of the Kennet & Avon takes it through some of the nation's best loved landscapes, passing Areas of Outstanding Natural Beauty and habitats that are rich in flora and fauna. Today the canal is home to a wide range of leisure activities. From cycling and walking to wildlife watching, boat trips, museums and tearooms, there is much to explore.

www.waterscape.com/canals-and-rivers/kennet-and-avon-canal



Waterside Services

| Waterside Services | |
|-------------------------------|---|
| Victoria Basin | ₽ ₽° ┪ ⋒ ® Ѣ ≹ ቇ |
| All Aboard Marina Services | ₹ % ◀ |
| Newbury Boat Co. Ltd | ₽₽° ∜ ∜ ┪ € ® 🚡 🌢 ₹ 🛕 🕑 |
| Frouds Bridge Marina Ltd | |
| Foxhangers (Marine) | ₽ \$ \ \ \ \ \ \ \ \ \ \ |
| The Boatyard Boat Fitting Ltd | P P + 1 1 1 1 1 1 1 1 1 1 1 1 1 1 1 1 1 |

River Wey

In 1653, a century before the canal age really took off, enterprising land owner Sir Richard Weston opened the River Wey for navigation, linking Guildford with the Thames and London, by straightening out the windy bits of the river.

The Wey is now used for pleasure boating, from holiday boats to rowing skiffs and trip boats, and passes through twenty miles of Surrey's finest countryside from Godalming to the Thames at Weybridge. Never far from civilisation but thoroughly rural in character, the Wey meanders through Areas of Outstanding Natural Beauty and gives you picturesque locks, water meadows, woods and wildlife.



www.nationaltrust.org.uk

Waterside Services

| Farncombe Boat House | | | | | £ | 4 | 8 | | 60 | ⑤ | * | 1 | GAS | □ Ì | * | |
|---------------------------------|---|-----------------------|----------|---|-----|----------|-----------|----------|-----------|----------|-------|---|-----|------------|-----|----------|
| Guildford Boat House Ltd | | | | | | | | | | PO | (SD) | 4 | ħ | 4 | GAS | 4 |
| Pryford Marina Ltd (Tingdene) | L | ₽ [©] | ‡ | 4 | 8 4 | A | 60 | ⑤ | 8 | à | GAS [| 1 | Ę (| | 4 | P |

Grand Union & Regents Canal

The trunk route of Britain's canal network, the picturesque Grand Union links London through the Chilterns with Birmingham via the longest single canal in Britain. As the main line from London to the Midlands, the Grand Union Canal was once one of the busiest in the country. Today, its charm lies in its diversity: from the centre of London through the Chiltern Hills, rural Northamptonshire and Warwickshire, and into the suburbs of Birmingham.

www.waterscape.com/canals-and-rivers/grand-union-canal



Waterside Services

| Willowtree Marina | |
|-----------------------------|--|
| Uxbridge Boat Centre Ltd | ₽₽ \$\$\\$\\$\\$\\$\\$\\$\\$\\$\\$\\$\\$\\$\\$\\$\\$\\$\\$\ |
| High Line Yachting Ltd | ₽₽ \$ \ \ \ \ \ \ \ \ \ \ \ \ \ \ \ \ \ \ |
| T & D Murrell | 4 |
| Limehouse Marina | |
| Packet Boat Marina | ₽ ₽° 0 0 ◀ 🗐 🦟 🔏 🖥 ◀ 🤻 |
| London Waterbus Company Ltd | |



Coming Soon Spring 2012



Racecourse Marina Windsor

The facilities building at our Racecourse Marina in Windsor is currently undergoing an exciting refurbishment.

Additions include more toilets and showers and a new clubhouse opening early 2012.

Pyrford Marina - Surrey

Another exciting development currently underway is the addition of a second basin at Pyrford Marina.

Due to the popularity of the marina we will soon have an additional 40 berths available for narrow and widebeam craft.



3 Superior Thames Marinas

- Thames & Kennet Marina 0118 948 2911
- Racecourse Marina 01753 851 501
- Walton Marina 01932 226 305

Tingdene New & Used Boat Sales

- Appointed sales agents for Rodman, Beneteau & Sea Otter narrowboats
- Open 7 days a week
- Extensive selection of new and pre owned boats for sale
- Looking to sell your boat? Please ask in our sales offices for a brokerage pack

For a FREE visitor berthing pass please visit our website www.tingdene.net Visit us Online Today!





The Lock Bar & Kitchen at the runnymede-on-thames hotel right beside Bell Weir Lock offers a relaxed and informal setting, where you can expect home style cooking with dishes that we all know and love; nothing fussy or complicated, just straight forward hearty dishes, prepared daily from the highest quality, fresh ingredients.

> To find out more or to book please call: 01784 220 999 or visit us online at: www.therunnymede.co.uk

the runnymede-on-thames Windsor Road Egham Surrey TW20 oAG telephone: 01784 220600 email: dining@therunnymede.co.uk www.therunnymede.co.uk

Est. 1966

Kris Cruisers

Self Drive Boat Hire on the River Thames







Cabin Cruisers Sleeping from 2 to 10 people

Day Boats Seating from 6 to 12 people

Phone for our Colour Brochures or visit our Website for prices and further details





Servicing - Spares - Repairs - New Installations

01753 543930

sales@kriscruisers.co.uk www.kriscruisers.co.uk

THAMES RIVERWORKS PILING LTD

OFFER A PROFESSIONAL SERVICE IN PILING & WATERBORNE PROJECTS

- *** SHEET PILING**
- *** BANKSIDE PROTECTION**
 - *** TIMBER PILES**
- *** FLOATING PONTOONS**
- *** STEEL PILING TUBES**
- *** FIXED LANDING STAGES**

For a no obligation quote please call: 01932 226869/07710 802892

> EMAIL: riverworksltd@aol.com WEB: riverworksltd.com

Thames Riverworks Piling Ltd, Shepperton Marina, Felix Lane, Shepperton, Middx TW17 8NS

THAMES BOAT SALES

Largest Selection on the Thames

With over 150 Boats to view on Dedicated Pontoons

BRAY MARINE SALES LTD

Bray Marina, Monkey Island Lane, Bray, Berkshire SL6 2EB

Tel: +44 (0) 1628 773 177

Email: sales@bravmarinesales.co.uk





PENTON HOOK MARINE SALES LTD

Penton Hook Marina, Staines Road, Chertsey, Surrey KT16 8PY

Tel: +44 (0) 1932 570 055

Email: sales@pentonhooksales.co.uk














- ✓ Marina open 7 days a week
- ✓ Secure berths with fresh water & electricity
- Petrol and Diesel fuel ietty
- ✓ High security perimeter fence
- ✓ Closed circuit TV surveillance
- ✓ Card access entry/exit at main gate
- Many bertholder discounts
- ✓ Full chandlery & marine stores
- ✓ Multiple shower/toilet facilities
- √ 24 hour pump out/ Elsan point
- ✓ Extensive service & repair workshops
- ✓ 24 tonne boat lift

Shepperton Marina Limited

www.shennertonmarina.com

Tel: 01932 243722 Fax: 01932 243152

Felix Lane, Shepperton, Middlesex, TW17 8NS

- ✓ Bottle gas supplies
- ✓ Ample car parking on site
- ✓ New and used boat sales office
- ✓ Laundry room facilities
- ✓ Concessions at adjacent hotel
 - ✓ Special berths for narrowboats & barges

Boat Showrooms of London Tel: 01932 260261 www.boatshowrooms.com

Boatyards, Marinas and Services A - Z



4 All Marine

Harris Estate Laleham Reach Chertsey Surrey KT16 8RP 4allmarine@btconnect.com 01932 567744

Abingdon Boat Centre Ltd

The Bridge Nags Head Island Abingdon Oxfordshire OX14 3HX boat.hire@abingdonboatcentre.co.uk 01235 521125

ADEC Marine Ltd

4 Masons Avenue Croydon Surrey CR0 9XS sales@adecmarine.co.uk 020 8686 9717 www.adecmarine.co.uk

Adriatic Holidays Ltd

1 Victor Street Oxford Oxfordshire OX2 6BT info@adriaticholidavs.co.uk 01865 516577 www.adriaticholidays.co.uk

All-Aboard Marine Services

Greenham Lock Cottage Ampere Road Newbury Berkshire RG14 5SN paul@aamarine.co.uk 01635 37606 www.aamarine.co.uk

Andrew Weir Shipping Ltd

Dexter House 2 Royal Mint Court London Greater London EC3N 4XX info.awvm@aws.co.uk 0207 575 6000 www.awyachtmanagement.com

Arthur Beale Ltd

194 Shaftesbury Avenue London WC2H 8JP 020 7836 9034

Avante Leisure Group Holdings

Boating Holiday Rentals Nunhold Business Centre, Suite 6 Building 11, Dark Lane, Hatton Warwickshire, CV35 8XB enquiries@boatingholidayrentals.co.uk 01926 844249 www.boatingholidayrentals.co.uk

Azure International

261 Chingford Road Walthamstow London F17 5AB info@azurewear.co.uk 020 8531 3792 www.azurewear.co.uk

Bancstreet Avvela Ltd

21 Albert Road Hounslow Middlesex TW3 3RW mvw@avventuriera.com 020 3239 1979 www.avventuriera.com

Basic Boat Liability Company

17 Hatherlev Road Sidcup Kent DA14 4BP info@hasic-hoat.com 020 8309 1717 www.basic-boat.com

Bates Wharf Marine Sales Ltd

Bridge Wharf, Chertsey Surrey KT16 8LG sales@bateswharf.co.uk 01932 571141 www.bateswharf.com

Beckett Rankine

and Partners Ltd 268-270 Vauxhall Bridge Road Westminster Greater London SW1V 1BB brp@beckettrankine.com 020 7834 7267 www.beckettrankine.com

Big Bear Supplies Ltd

7 Bessemer Crescent Rabans Lane, Aylesbury Buckinghamshire HP19 8TF bigbear@hemmick.com 01296 487127 www.bigbearsupplies.com

Bisham Abbey Sailing and Navigation School Ltd

Bisham Abbey National Sports Centre Bisham, Nr Marlow Buckinghamshire SL7 1RR info@bishamabbevsailing.co.uk 01628 474960 www.bishamabbeysailing.co.uk

Black & Veatch Ltd

Grosvenor House 69 London Road, Redhill Surrey RH1 1LO coxn@bv.com 01737 774155 www.bvl.bv.com

Blackstar VAT Services Ltd

25 Upper Brook Street London W1K 7QD vat@blackstar.eu.com 020 3468 5200 www.blackstar.eu.com

Blue Marine Ltd

The Nook, Wheatley's Eyot Sunbury-on-Thames Middlesex TW16 6BU ed@blue-blue.co.uk 01932 781340 www.blue-blue.co.uk

Bossoms Boatvard Ltd

Binsev Lane Medley, Oxford Oxfordshire OX2 0NL info@bossoms.co.uk 01865 247780 www.bossoms.com

Bourne End Marina

Wharf Lane, Bourne End Buckinghamshire SL8 5RR manager@bourneendmarinaltd.co.uk 01628 522813 www.bourneendmarinaltd.co.uk

Bramblecrest

Hanger 9 East, Main Site Aston Down Airfield, Stroud Gloucestershire GL6 8GA info@bramblecrest.com 01285 760974 www.bramblecrest.com

Bray Marina MDL tttt

Monkey Island Lane Bray, Berkshire SL6 2EB bray@mdlmarinas.co.uk 01628 623654 www.mdlmarinas.co.uk

Bray Marine Sales

Bray Marina Monkey Island Lane Bray, Berkshire SL6 2EB sales@braymarinesales.co.uk 01628 773177 www.thamesboatsales.co.uk

Bridge Marine

Thames Meadow Shepperton Middlesex TW17 8LT sales@bridgemarine.co.uk 01932 245126 www.bridgemarine.co.uk

Boatyards, Marinas and Services A - Z



16-17 Pall Mall, London SW1Y 5LU London@burgessyachts.com 020 7766 4300 www.burgessyachts.com

Bushnell Marine Services Ltd

Thameside Marina Watermans Way Station Road Wargrave Reading, Berkshire RG10 8HB david@bushnells.co.uk 0118 940 2162 www.bushnells.co.uk

Canal Cargo Bookshop 23 Pine Gardens

Surbiton, Surrey KT5 8LJ g.l.turner@virginmedia.com 020 8399 0486 www.canalcargo.co.uk

Canal Experience

Honeysuckle Cottage Picklepythe Lane Beenham, Reading Berkshire RG7 5NT info@canalandtipiexperience.com 07713 687766 www.canalandtipiexperience.com

Caversham Boat Services

The Boat House Frys Island Thameside, Reading Berkshire RG1 8DG wicks@cavershamboatservices. freeserve.co.uk 0118 9574323 www.cavershamboatservices.co.uk

Charlie-Delta Marine

51 Valley Road Henley-on-Thames Oxfordshire RG9 1RL www.charliedeltamarine.co.uk 07793 559045

Cheers Insurance Brokers Ltd

44 High Street Hampton Hill Middlesex TW12 1PD info@cheersinsurance.com 020 8943 5333 www.allboatinsurance.co.uk

Chertsey Meads Marine The Meads

Chertsey Surrey KT16 8LN meads.marine@btconnect.com 01932 564699 www.boatsthames.com

Chiswick Quay Marina

Marina Office, Chiswick Quay Hartington Road London W4 3UR harbourmaster@chiswickquay.com 020 8994 8743 www.chiswickquay.com/marina

Classic Waterway Holidays

Bittell, The Canal Basin Aylesbury, Buckinghamshire HP21 7QG 07798 853939

Clewer Boatyard Ltd

Clewer Court Road Windsor, Berkshire SL4 5JD clewerboatyard@talk21.com 01753 863478

Close Marine Finance

11th Floor, Tolworth Tower Surbiton, Surrey KT6 7EL info@closemarine.com 020 8399 1111 www.closemarine.com

Colliers International UK Plc

9 Marylebone Lane London W1U 1HL info@collierscre.co.uk 020 7935 4499 www.collierscre.co.uk

Constables Boatyard

(Hilston & Neal)
5-17 Thames Street
Hampton
Middlesex TW12 2EW
01372 743418
constables.boatyard@ntlworld.com
www.constablesboatyard.co.uk

Cosmos Yachting Ltd

6 Rocks Lane, Barnes London SW13 0DB info@cosmosyachting.com 020 8878 0880 www.cosmosyachting.com

Cotswold Boat Hire & GLS Marine Operating from The Trout Inn, Lechlade-on-Thames, Glos GL7 3HA

Glos GL7 3HA
Tel: 01793 727083
info@cotswoldboat.co.uk
www.cotswoldboat.co.uk

Craig Cohoon Water Ski School

Whelford Road, Fairford Gloucestershire GL7 4DT info@craigcohoon.co.uk 01285 713735 www.craigcohoononline.co.uk

Dream Yacht Charter

47 Dean Street London W1D 5BE uk@dreamyachtcharter.com 02393 411411 www.dreamyachtcharter.com

Drive Inc. Ltd

One Rose Lane Ripley Surrey GU23 6NE marine@drivedesign.co.uk 01483 211200 www.drivedesign.co.uk

EP Barrus Ltd

Launton Road Bicester Oxfordshire OX26 4UR customerservices@barrus.co.uk 01869 363636 www.barrus.co.uk

Espar Ltd

Harleyford Marina Henley Road Marlow Buckinghamshire SL7 2DX sales@esparmarine.com 01628 471368 www.espar.co.uk

ETA Circuit Breakers Ltd

Telford Close Aylesbury Buckinghamshire HP19 8DG info@e-t-a.co.uk 01296 420336 www.e-t-a.com

Eyot House Ltd

D'Oyly Carte Island Weybridge Surrey KT13 8LX aphokou@yahoo.co.uk 01932 848586

Farncombe Leisure Ltd

Farncombe Boat House Catteshall Lock, Catteshall Road Godalming Surrey GU7 1NH enquiries@farncombeboats.co.uk 01483 421306 www.farncombeboats.co.uk

Foxhangers (Marine)

Foxhanger Wharf Lower Foxhangers Farm Rowde, Devizes Wiltshire SN10 1SS marineservices@foxhangers.co.uk 01380 828795 www.foxhangers.co.uk

Frostpoint Ltd

Temple Marina Temple Lane Temple, Nr Marlow Buckinghamshire SL7 1SA sammymm@mac.com 01628 823410

Frouds Bridge Marina Ltd

Frouds Lane Aldermaston Berkshire RG7 4LH froudsbridge@aol.com 0118 971 4508 www.froudsbridge.com

Funafloat Ltd

Combe Road Oxford Oxfordshire OX2 6BL info@collegecruisers.com 01865 554343 www.collegecruisers.com

Future Protect Ltd

Unit E017 Riverside Business Centre Haldane Place London SW18 4UQ sales@outboardcovers.co.uk 020 8874 3251 www.outboardcovers.co.uk

Galleon Marine

Colt Hill, Odiham Hampshire RG29 1AL galleonmarine@canalia.com 01256 703691 www.galleonmarine.co.uk

Gateley LLP

Fleet Place House 2 Fleet Place, Holborn Viaduct London EC4M 7RF yachts@hbj-gw.com 020 7653 1600 www.hbjgateleywareing.com

General Ecology Europe Ltd

St Andrews House 26 Brighton Road Crawley West Sussex RH10 6AA sales@generalecologyeurope.com 01293 400644 www.purewateronline.co.uk

George James Software Ltd

42 High Street Shepperton Middlesex TW17 9AU info@georgejames.com 01932 252568 www.georgejames.com

George Wilson & Sons (Boatbuilders) Ltd

Ferry House, Thames Street Sunbury-on-Thames Middlesex TW16 6AQ 01932 782067

Gibbs Boat Sales Ltd

Sandhills, Russell Road Shepperton, Surrey TW17 9HY don@gibbsmarine.co.uk 01932 242977 www.gibbsmarine.co.uk

Greenwoods Solicitors

77 Gracechurch Street London EC3V 0AS contact@greenwoods-solicitors.com 020 7220 7818 www.greenwoods-solicitors.com

Guildford Boat House Ltd

Guildford Boat House Millbrook, Guildford Surrey GU1 3XJ info@guildfordboats.co.uk 01483 504494 www.guildfordboats.co.uk

Guildford Marine

13 Manor Way Old Woking Surrey GU22 9JX info@guildfordmarine.co.uk 01483 756909 www.guildfordmarine.co.uk

Hamilton Narrowboats

Pitstone Wharf Cheddington Road Pitstone Buckinghamshire LU7 9AD info@hamiltonnarrowboats.co.uk 01442 385 250 www.hamiltonnarrowboats.co.uk

Harley Ford Estate Ltd tttt

Harleyford Marina Henley Road, Marlow Buckinghamshire SL7 2DX info@harleyford.co.uk 01628 471361 www.harleyford.co.uk

Heyland Marine

Bourne End Marina Wharf Lane, Bourne End Buckinghamshire SL8 5RR info@heylandmarine.com 01628 528830 www.heylandmarine.com

High Line Yachting Ltd

The Boatyard
Mansion Lane, Iver
Buckinghamshire SL0 9RG
djb@high-line.co.uk
01753 651496/653151
www.high-line.co.uk

Hill Dickinson LLP

Irongate House Dukes Place London EC3A 7HX tony.allen@hilldickinson.com 0207 283 9033 www.hilldickinson.com

Hobbs of Henley Ltd

Station Road Henley on Thames Oxfordshire RG9 1AZ boats@hobbsofhenley.co.uk 01491 572035 www.hobbs-of-henley.com

Hobie Cat Sport Ltd

Bray Lake Monkey Island Lane Windsor Road Maidenhead, Berkshire SL6 2EB 07710 416487 www.hobiecatsport.co.uk

Hollands Boat Maintenance

Uxbridge Boat Center Waterloo Road, Uxbridge Middlesex UB8 2QX hollandsmaintenance@hotmail.co.uk 07961 729571

Honda Marine

470 London Road Slough, Berkshire SL3 8QY 01753 590500 www.Honda.co.uk

HPi Verification Services Ltd

The Manor House, Howbery Park Wallingford, Oxfordshire OX10 8BA enquiries@hpivs.com 01491 822818 www.hpivs.com

Hutchins Marine Sales Ltd

PO Box 3563 Bracknell Berkshire RG42 7WQ hutchinsmarine@aol.com 01344 360707 www.hutchins-marine.com

Boatyards, Marinas



Hutchins Marine Services Ltd

Unit 3, Bourne End Marina, Wharf Lane, Bourne End, Bucks SL8 5RR dave@hutchins-marine.com 07860 558112 www.hutchins-marine.com

Interform Manufacturing Ltd

Rear Unit 20 Wellington Road, Wycombe Buckinghamshire HP12 3PR sales@interform-marine.com 01494 532335 www.interform-marine.com

International Boat Industry - IPC

Leon House 233 High Street, Croydon Surrey CR9 1HZ ibi@ipcmedia.com 020 8726 8000 www.ibinews.com

Jedlake Ltd

4E Beaufort Road Reigate, Surrey RH2 9DJ charter@sunscapeyachting.co.uk 01737 300805 www.sunscapeyachting.co.uk

John Freeman Sales Ltd

The Boat House Moulsford, Oxon Oxfordshire OX10 9HU info@sheridanmarine.com 01491 652085 www.freemancruisers.com

John Holman & Sons Ltd

London Underwriting Centre 3 Minster Court, Mincing Lane London EC3R 7DD info@holmans.co.uk 0207 9778260 www.holmans.co.uk

Kawasaki Motors UK

1 Dukes Meadow Millboard Road, Bourne End Buckinghamshire SL8 5XF customerservice@kawasaki.co.uk 01628 851000 www.kawasaki.co.uk

Kensal Rise Association of Boaters Ltd

Mitre Wharf Moorings Scrubs Lane, London NW10 60E k.r.a.b@btconnect.com 020 8960 5666

Kew Marine

Tidal Pontoon Moorings **Bush Road** Kew, London TW9 3AN iohncronk@lineone.net 020 8940 8364

Kinchalen Ltd

Arterial House 1212 Gt Cambridge Road Enfield, Middlesex EN1 4DS sales@firstaidtraining.co.uk 020 8366 0042 www.firstaidtraining.co.uk

Kona Ltd

Communications House 26 York Street, London W1U 6PZ support@thevr.com 020 7117 2882 www.theyr.com

Kris Cruisers

The Waterfront Southlea Road Datchet Berkshire SL3 9BU sales@kriscruisers.co.uk 01753 543930 www.kriscruisers.co.uk

La Playa Ltd

60 Canon Street London EC4M 6NP hello@laplaya.co.uk 020 7002 1007 www.laplaya.co.uk

Ladyline Hotel Boats Ltd

141 Falkland Road, Basingstone Hampshire RG21 9PLD enquiries@ladvlinehotelboats.co.uk 07986 133122 www.ladylinehotelboats.co.uk

LaLyon Ltd

1 Bickenhall Mansions Bickenhall Street London W1U 6BP info@lalyon.net 020 7193 1015 www.royaltyyachtcharters.com

Lambert Smith Hampton Plc

5th Floor United Kingdom House 180 Oxford Street London W1D 1NN mserra@lsh.co.uk 020 7198 2160 www.lsh.co.uk/pages/landing.asp?id=68

Lansdown Marine Products

19 Rodney Road Cheltenham Gloucestershire GL50 1HX info@shipshade.co.uk 01242 249638 www.shipshade.co.uk

Lee Sanitation Ltd

Wharf Road, Fenny Compton Warwickshire CV47 2FE sales@leesan.com 01295 770000 www.leesan.com

Limehouse Marina ‡‡‡

The Harbourmaster's Office Limehouse Basin 46 Goodhart Place London E14 8EG robyn.nielsen@bwml.co.uk 020 7308 9930 www.bwml.co.uk

Linssen Yachts Ltd

Ferry Yacht Station Ferry Road Thames Ditton Surrey KT7 0YB james@linssenyachts.co.uk 0844 8805 747 www.linssenyachts.com

Lithman & Company

72 Wimpole Street London W1G 9RP ihl@lithman.freeserve.co.uk 020 7935 2212 www.lithman.freeserve.co.uk

Little Ship Club

Bell Wharf Lane **Upper Thames Street** London EC4R 3TB cluboffice@little-ship-club.co.uk 020 72367729 www.littleshipclub.co.uk

Living River Ltd

189-193 Earls Court Road London SW5 9AN chris@livingriver.net 020 8600 2523 www.livingriver.net

London Borough of Southwark

South Dock Marina Lock Office, Rope Street Plough Way London SE16 7SZ mark.jackson@southwark.gov.uk 020 7252 2244 www.southwark.gov.uk/southdockmarina

London Tideway Harbour Company

The Dove Pier Lower Mall. Hammersmith London W6 9DJ mail@londontideway.com 020 8748 2715 www.londontideway.com

London Waterbus Company Ltd

58 Camden Lock Place London NW1 8AF canaltrips@londonwaterbus.com 020 7482 2550 www.londonwaterbus.com

MA & SM Stimpson

PO Box 115 Rickmansworth Hertfordshire WD3 1WB stimpsonm@aol.com 01923 770425 www.insurance-marine.co.uk

MAN Truck & Bus UK Ltd

Finance Department Frankland Road Blagrove, Swindon SN5 8YZ engines@man.eu 01793 448126 www.mandiesel.com

Maple Marine Ltd

31 Long Reach West Horsley, Surrey KT24 6LZ survevs@vachtsurvevor.eu 01483 285794 www.yachtsurveyor.eu

Marine Engine Services Ltd

Unit 3, 549 Eskdale Road Uxbridge Middlesex UB8 2RT info@marineengine.co.uk 01895 236246 www.marineengine.co.uk

Marine Fire Safety Ltd

Unit D4 Hays Bridge Business Centre Brickhouse Lane South Godstone Surrey RH9 8JW info@marinefiresafety.co.uk 01342 844379 www.marinefiresafety.co.uk

Maritek Holdings Ltd

Taggs Boatyard 44 Summer Road Thames Ditton Surrey KT7 000 maritek@taggsboatvard.co.uk 020 8398 2119 www.maritekcraft.co.uk

Maypole Dock Ltd

1 Alrewas Road Kings Bromley Burton On Trent Staffordshire DE13 7HW 01543 473890 www.maypoledock.co.uk

Med Sailors Ltd

Unit 1, 136 Brondesbury Villas London NW6 6AE info@medsailors.com 020 7625 6253 www.medsailors.com

MFV Marine Ltd

PO Box 63897 London SE16 9AH scott.ellis@mfvmarine.co.uk 0870 8034021 www.mfvmarine.co.uk

Minorca Sailing Holidays Ltd

58 Kew Road Richmond Surrey TW9 2PQ enquiries@minorcasailing.co.uk 020 8948 2106 www.minorcasailing.co.uk

MJ Musk Marine Sales Ltd

Harefield Marina Moorhall Road, Harefield Middlesex UB9 6PD muskmarine@hotmail.com 01895 822036 www.harefieldmarina.co.uk

Morelli Group Ltd

Unit 2 Baird Road Enfield, Middlesex FN1 1SI enquiries@morelli.co.uk 020 8351 5171 www.morelli.co.uk

Motor Boat & Yachting - IPC

IPC Marine Media 9-15 Blue Fin Building 110 Southwark Street London SE1 OSU mbv@ipcmedia.com 020 3148 4651 www.mbv.com

Motor Boats Monthly - IPC

IPC Marine Media 9-15 Blue Fin Building 110 Southwark Street London SE1 OSU ybw.com 020 3148 4664 www.mbmclub.co.uk

MTU UK Ltd

Unit 29, The Birches Industrial Estate East Grinstead West Sussex RH19 1XZ natalie.skalnik@mtu-online.com 01342 335450 www.mtu-online.com

Muggi Ltd

Gable Cottage Sopworth, Chippenham Wiltshire SN14 6PS david@muggi.co.uk 01454 239483 www.muggi.co.uk

Nauticalia Ltd

The Ferry Point Ferry Lane, Shepperton Middlesex TW17 9LO sales@nauticalia.com 01932 244396 www.nauticalia.com

Nautiques UK Ltd

The Water Ski School Whelford Road Fairford, Gloucestershire GL7 4DT brian@nautiquesuk.com 01488 638119 www.nautiquesuk.com

Newbury Boat Company

Ham Manor Marina London Road, Newbury Berkshire RG14 2BP enquiries@newburvboatco.co.uk 01635 42884 www.newburyboatco.com

Nigel James Yacht Charter

30 Enfield Road Brentford, Middlesex TW8 9PB info@nj-yacht.com 020 8568 8562 www.nj-yacht.com

Nippy Networks Ltd

105 Dupont Road Ravnes Park, London SW20 8EH sales@nippynetworks.com 020 7043 2832 www.mailasail.com

Oceanstyle Yachting Ltd

16 Pall Mall London SW1Y 5LU info@osvachting.com 020 7766 4299 www.osyachting.com

Boatyards, Marinas

and Services A - Z



1 Fleming Way Worton Road Isleworth Middlesex TW7 6EU info@ormiston-wire.co.uk 020 8569 7287 www.ormiston-wire.co.uk

Overboard Accessories Ltd

Unit 10 Sky Business Park Eversley Way, Thorpe Industrial Estate Thorpe, Surrey TW20 8RF sales@overboard.com 01932 500091 www.overboard.com

Oxford Cruisers Ltd

Boat Hire Centre Evnsham, Witney Oxfordshire OX29 4DA oxfordcruisers@aol.com 01865 881698

Oxford Preservation Trust

10 Turn Again Lane St Ebbes, Oxford Oxfordshire OX1 1QL info@oxfordpreservation.org.uk 01865 242918 www.oxfordpreservation.org.uk

Packet Boat Marina ‡‡‡‡

Packet Boat Lane Cowley, Uxbridge Middlesex UB8 2JJ charles.dav@bwml.co.uk 01895 449 851 www.bwml.co.uk

Pat Richardson

43 Scholars Road Balham. London SW12 OPF tonvmud@live.co.uk 020 86734381

Staines Road Chertsey Surrey KT16 8PY pentonhook@mdlmarinas.co.uk 01932 568681 www.mdlmarinas.co.uk

Penton Hook Marine Sales Ltd

Penton Hook Marina Staines Road Chertsey, Surrey KT16 8PY sales@pentonhooksales.co.uk 01932 570055 www.thamesboatsales.co.uk

Plancraft Marine

Unit 4 Little Shellwood Farm Clavhill Road, Leigh, Reigate Surrey RH2 8PA sales@plancraft.co.uk 01306 611100 www.plancraft.co.uk

Poplar Dock Marina 🔱 🗘

Broadwalk Place London F14 5SH robyn.nielsen@bwml.co.uk 020 7308 9930 www.bwml.co.uk

Pyrford Marina Ltd

Lock Lane Pyrford, Woking Surrey GU22 8XL pyrfordmarina@tingdene.net 01932 340739 www.tingdene-marinas.co.uk

Racecourse Marina Windsor

Maidenhead Road Wndsor, Berkshire SL4 5HT racecoursemarina@tingdene.net 01753 851501 www.tingdene-marinas.co.uk

Revenger Boat Company Ltd

Forward Buildings 46 Windsor Road Slough Berkshire SL1 2EJ sales@revenger.co.uk 01753 525496 www.revenger.co.uk

River and Canal Services Ltd

13 Henley Close Farnborough Hampshire GU14 9HE riverandcanal@hotmail.co.uk 01276 600921 www.riverandcanalservices.com

River Thames Boat Project

66 Hill Street, Richmond Surrey TW9 1TW judy@thamesboatproject.org 020 8940 3509 www.thamesboatproject.org

R&Q Marine Services Ltd

5th Floor, Fountain House 130 Fenchurch Street London EC3M 5DJ paul.miller@rgih.com 020 7977 0910 www.rgih.com

Salters Steamers Ltd

Folly Bridge, Oxford Oxfordshire OX1 4LA info@salterssteamers.co.uk 01865 243421 www.saltersteamers.co.uk

Secure Yacht Ltd

PO Box 108, Alton Hampshire GU34 4WB dean@secureyacht.com 01420 590064 www.secureyacht.com

Shepperton Marina Ltd

Shepperton Marina Felix Lane, Shepperton Middlesex TW17 8NS steveg@sheppertonmarina.co.uk 01932 243722 www.sheppertonmarina.com

Sillette Sonic Ltd

Unit 2, Beverley Trading Estate 190/192 Garth Road Morden, Surrey SM4 4LU sales@sillette.co.uk 020 8337 7543 www.sillette.co.uk

Solent RIB Safaris Ltd

Suite 144 210 Upper Richmond Road London SW15 6NP avn@solentsafaris.com 020 3589 6257 www.solentsafaris.com

Stanley & Thomas STANLEY & THOMAS



Berkshire SL4 6HU info@stanlevandthomas.co.uk 01753 833166 www.stanleyandthomas.co.uk

Star Computers Ltd

Star Centre Building 3 Hatters Lane Croxley Green Business Park Watford, Hertfordshire WD18 8YG sales@starplc.com 01923 246414 www.starplc.com

Supervacht Business - IPC

Leon House, 233 High Street Croydon, Surrey CR9 1HZ 020 8726 8124 philip pereira@ipcmedia.com

Superyacht World - IPC

IPC Marine Media 9-15 Blue Fin Building 110 Southwark Street London SE1 OSU supervachtworld@ipcmedia.com 020 3148 4283 www.supervachtworld.com

Swancraft Boat Services Ltd

Benson Waterfront Benson, Oxfordshire OX10 6SJ swancraft@tiscalli.co.uk 01491 838304

T & D Murrell

112 Lincoln Avenue Twickenham, Middlesex TW2 6NP 020 7681 3966 tamanddi@bargehandling.com

Taggs Boatyard Ltd

44 Summer Road Thames Ditton, Surrey KT7 0QQ maritek@taggsboatyard.co.uk 020 8398 2119 www.taggsboatyard.co.uk

Taplow Marine Consultants

Driftwood, Mill Lane Taplow. Maidenhead, Berkshire SL6 0AA sales@jfaexport.com 01628 630249

Team Marine Ltd

45 Yewlands Banstead, Surrey SM7 3DB info@team-marine.com 01737 211635 www.team-marine.com

Thames & Chilterns Holiday Cruises Ltd

17 Buckingham Road South Holmwood Dorking, Surrey RH5 4LB enquiries@tranquilrose.co.uk 07966 248079 www.tranguilrose.co.uk

Thames & Kennet J.J.J.J.J. Marina Ltd

Caversham Lakes, Henley Road Reading, Berkshire RG4 6LQ thameskennetmarina@tingdene.net 0118 948 2911 www.tingdene-marinas.co.uk

Thames Electric Launch Company

PO Box 3, Goring On Thames Berkshire RG8 0HO thameselectric@goring.co.uk 01491 873126 www.thameselectric.com

Thames Riverworks Piling Ltd

Shepperton Marina, Felix Lane Shepperton, Middlesex TW17 8NS riverworksltd@aol.com 01932 226869 www.riverworksltd.com

Thames Voyages Ltd

Terrace Gardens Boatyard Hampton Court Road Hampton Middlesex TW12 2EN thamesvoyages@thamesbrokeragenet 020 8979 3433 www.thamesbrokerage.net

The Boatyard Boatfitting Ltd

5 Hammond Way Hilperton Marsh, Trowbridge Wiltshire BA14 8RS info@ukboatyard.com 01225 710017 www.ukboatyard.com

The Cruising Association

CA House, 1 Northey Street Limehouse Basin, London E14 8BT office@cruising.org.uk 020 7537 2828 www.cruising.org.uk

The Floating Boater

Waterside, Little Venice Warwick Crescent, London W2 6NE enquiries@floatingboater.co.uk 020 7266 1066 www.floatingboater.co.uk

The Natural Mat Company

99 Talbot Road London W11 2AT peter@naturalmat.com 020 7985 0474 www.airflowsprings.com

The Solar Boat Company Ltd

3 Eldon Road Reading, Berkshire RG1 4DJ hugh@solarboat.co.uk 07900 432249 www.solarboat.co.uk

The Yacht Leg & Cradle Company Ltd

Hamilton House 70 Reading Road Henley-on-Thames Oxfordshire RG9 1AU mail@yachtlegs.co.uk 01491 636293 www.vachtlegs.co.uk

The Superyacht Group Ltd

3 Lansdowne House 3-7 Northcote Road London SW11 1NG martin@supervachtreport.com 020 7924 4004 www.supervachtreport.com

Thomas Cooper

Ibex House 42-47 Minories London EC3N 1HA info@thomascooperlaw.com 020 7481 8851 www.thomascooperlaw.com

Tiller School of Navigation & Seamanship

10 Agraria Road Guildford, Surrey GU2 4LE info@tiller.co.uk 01483 534204 www.tiller.co.uk

UK Water Sports Ltd

27 Mayo Road, Walton on Thames Surrey KT12 2QA den.boon@btinternet.com 023 8022 4376 www.lambertiluxuryboats.com

Uxbridge Boat Centre Ltd

Uxbridge Wharf Waterloo Road Uxbridae Middlesex UB8 2OX ubc@ubc.eclipse.co.uk 01895 252019

Val Wyatt Marine Limited

Willow Marina, Willow Lane Wargrave, Berkshire RG10 8LH sales@valwyattmarine.co.uk 0118 940 3211 www.valwvattmarine.co.uk

Velos Insurance Services Ltd

1 Liverpool Street London EC2M 7OD insurance@velosgroup.co.uk 020 7375 3273 www.velosinsurance.co.uk

Ventura UK Ltd

17 Oueen Street Mavfair London W1J 5PH info@venturaeurope.com 020 7495 2330 www.venturaeurope.com

47

Boatyards, Marinas and Services A - Z



VersaDock International Ltd

Anchor House The Shipyard Bath Road, Lymington Hampshire SO41 3YL info@versadock.com 01590 671300

Victoria Basin Marina

West Quay, The Docks Gloucestershire GL1 2LG jessica.selward@bwml.co.uk 01225 424301 www.bwml.co.uk

Viking Canal Boats Ltd

20 Greystoke House Brunswick Road Ealing, London W5 1AW info@vikingcanalboats.com 0870 9619999 www.vikingcanalboats.com

Virginia Currer Marine Ltd

Delta House Delta Way Thorpe Egham Surrey TW20 8RX wem@vcmarine.co.uk 01784 432111 www.vcmarine.co.uk

W Bates & Son Ltd

Bridge Wharf Chertsey Surrey KT16 8LG sales@bateswharf.co.uk 01932 562255 www.bateswharf.co.uk

Walter Hammerton & Co Ltd

Hammerton Ferry Marble Hill Park Orleans Rd Twickenham Middlesex TW1 3BL jenniferspencer55@hotmail.com 020 8892 9620

Walton Marina Ltd

Rosewells Boathouse Walton-on-Thames Surrey KT12 1QW waltonmarina@tingdene.net 01932 226305 www.tingdene.net

Walton Marine Ltd

6C Swanwick Marina Swanwick Southampton Hampshire SO31 1ZL sales@waltonmarine.co.uk 01489 565444 www.waltonmarine.co.uk

Weta Marine UK Ltd

62 Templemere Weybridge Surrey KT13 9PB simonc@wetamarine.co.uk 01932 840232 www.wetamarine.co.uk

Wilderness Boats

Unit M, Chelworth Business Park Crudwell, Malmesbury Wiltshire SN16 9SG info@wildernessboats.com 01666 577773 www.wildernessboats.com

Williams Performance Tenders Ltd

No 2, Vogue Business Park Tower Road, Berinsfield Oxfordshire OX10 7LN sales@williamsmarine.com 01865 341134 www.williamsmarine.com

Willowtree Marine Ltd

Willowtree Marina
West Quay Drive
Yeading, Middlesex UB4 9TB
contact@willowtree-marina.co.uk
020 8841 6585
www.willowtree-marina.co.uk

Windsor Marina Ltd 北北北北

Maidenhead Road Windsor, Berkshire SL4 5TZ windsor@mdlmarinas.co.uk 01753 853911 www.mdlmarinas.co.uk

Wittey Marine Ltd

Mariners House 2 Copse Lane Hamble, Southampton Hampshire SO31 4QH info@witteymarine.com 023 8045 8084 www.witteymarine.com

Woottens Boatyard

Gibraltar Lane Winter Hill Cookham Dean Berkshire SL6 9TR 01628 484244 woottens@sky.com

Wraysbury Boathouse

28 Old Ferry Drive Wraysbury Berkshire TW19 5JT wraysburyboathouse@btconnect.com 01784 482569 www.wraysburyboathouse.co.uk

Yacht Carbon Offset Ltd

16 Hanover Square Mayfair London W1S 1HT info@yachtcarbonoffset.com 020 7016 7700 ww.yachtcarbonoffset.com

Yacht Masters Ltd

The Stables Peper Harrow Park Godalming, Surrey GU8 6BQ victoria@yachtmasters.com 0207 099 0941 www.yachtmasters.com

Yachting Monthly - IPC

IPC Marine Media 9-15 Blue Fin Building 110 Southwark Street London SE1 0SU yachting_monthly@ipcmedia.com 020 3148 4872 www.yachtingmonthly.com

Yachting World - IPC

IPC Marine Media 9-15 Blue Fin Building 110 Southwark Street London SE1 OSU yachting_world@ipcmedia.com 020 3148 4846 www.yachtingworld.com

Yamaha Motor (UK) Ltd

Sopwith Drive Brooklands Weybridge Surrey KT13 0UZ marine@yamaha-motor.co.uk 01932 358000 www.yamaha-motor.co.uk

THAMES VOYAGES LTD

www.thamesbrokerage.net

A friendly, family run Boatyard located just half a mile downstream of Hampton.



Our pretty boathouse. From here we can offer all boatyard services including moorings.



Dedicated Boat-sales area with experienced & knowledgeable staff on duty.



Slipway available for service work, antifouling, valeting etc, all at competitive rates.

Terrace Gardens Boat Yard, Hampton Court Road Hampton, Middlesex, TW12 2EN. Tel: 0208 979 3433 sales@thamesbrokerage.net



The Gold Anchor Award Scheme is an assessment programme designed by The Yacht Harbour Association with contribution from the RYA that gives boat owners assurance of customer service and quality.

With 24 years experience of Gold Anchor standards, this is a point of reference for all boat owners to make an informed decision on where to berth.

Ratings range from one to five gold anchors. Any award issued is a sure sign of a credible and quality marina with the number of anchors indicating the facilities and services available to berth holders.



The Association of Thames Yacht Clubs (ATYC)

The Association of Thames Yacht Clubs (ATYC) represents the interests of motor yacht clubs from Southend to Lechlade with the main focus on promoting enjoyment, skills and safety.

It also lobbies on behalf of its members on higher level issues to navigation and local authorities through to governmental bodies. It holds quarterly meetings, an Annual Dinner and a major Rally with a boat handling as the centrepiece. The venues are typically Docklands and venues further up river to Beale Park at Pangbourne.

Recently the Association has introduced the Thames Boating Certificate, available through their clubs to improve boat handling skills on the non-tidal river.

One of the key aims is to promote understanding and appreciation between all river users lucky enough to share the River Thames.

Officers attend River Users Groups and in several instances chair the meetings.

For more information visit www.atyc.co.uk

This BMF Member Directory was correct at February 2012



WALTON MARINE NEW & USED BOAT SALES



Walton Marine are distributors for Jeanneau NC, Leader, Merry Fisher & Cap Camarat Motor Boats. We have many models from the Jeanneau range on display.

Walton Marine offer a complete boat sales and brokerage service with a huge range of used boats for sale.



Call now for further details & current offers



MERRY FISHER 755

The new Jeanneau Merry Fisher 755 has been developed for speed, economy, and ease of handling. The living space offers excellent comfort for 4 people onboard for overnight stays with separate heads compartment, galley and sundeck area are all qualities that set her apart from everything else currently on the market. A great boat with the whole family in mind!

MERRY FISHER 645

Family friendly, efficient and excellent value, the Merry Fisher 645 features an interior design layout for 4 people with two double berths, a saloon with table & seating and views of the water. Large opening windows and sliding wheelhouse roof hatch. Stylish design and efficient high performance outboard engine. Easily trailable, the Merry Fisher is built for wonderful days on the water.





MERRY FISHER 595

The innovative Jeanneau Merry Fisher 595 responds to the needs of new customers who wish for an elegant and fast boat with enclosed steering station but not only for fishing use. Springtime & autumnal navigation, easily trailable, comfortable accommodation for occasional overnighting and large open cockpit, everything you are looking for in a 6 metre boat.

NC11 MOTOR CRUISER

Panoramic views of the sea from the saloon and cabins. A bright and spacious saloon entirely open to the cockpit, large glass roof with sliding opening sunroof. A galley perfectly integrated into the interior design of the saloon. Forward owners cabin with double island berth. A second cabin with 2 single berths. A head with separate shower compartment.



Swarwick Marina, Swarwick Southampton. SO31 1ZL Tel: (01489) 565444 hamble@waltonmarine.co.uk

www.waltonmarine.co.uk

Brighton Marina, Brighton West Sussex. BN2 5HA Tel: (01273) 670707 brighton@waltonmarine.co.uk



The marina accreditation program



Designed to raise standards and identify excellence

For further information please call

Gareth Turnbull - +44 (0)1784 223816



www.whichmarina.com



Key to River Map

River Thames



Bridge



, 3

Railway Bridge



Lock



Bridge Heights - Non-tidal Thames (refer to page 14)

Thames Path National Trail



Bridge Names - Tidal Thames (refer to page 31)

Key to Member and Lock services

| £wc | Accessible Toilets | <u></u> | Laundrette |
|----------|-----------------------------|------------|--------------------------------|
| L | Base Moorings | 8 | Marine Engineer |
| 4 | Boat Handling Tuition | P | Parking |
| | Boat Hire | ₽ ì | Petrol |
| 4 | Boat Sales | <u>60</u> | Pump-Out |
| GAS | Bottled LPG | 0 | Recycling Facilities |
| % | Bulk Water Point | | Refuse Dispos |
| Ă | Camping | 9 | Services Repai |
| ‡ | Chandlery | A | Shower Facilities |
| ⑤ | Chemical Toilet Disposal | | Slipway |
| | Crane/Hoist | 4 | Toilets |
| a | Diesel | | Water Hose |
| 1 | Drinking Water Tap | L o | Visitor/Short Stay Moorings |
| ¥ | Electric Charging Point | M. | Wifi |
| | | | |



Thames MotorBoaters Association River Etiquette For Boaters





Discover the River Thames

The Cruising Guide – The River Thames and Connecting Waterways 2012-13 is brought to you by BMF Thames Valley in partnership with the Environment Agency and with the support of the Port of London Authority.

BMF Thames Valley is a Regional Association of the British Marine Federation, the national trade association for the leisure boating industry. BMF Thames Valley represents around 200 businesses that all have a passion for our inland waterways. www.britishmarine.co.uk/cruisingguide

The Environment Agency manages the non-tidal River Thames from Cricklade in the Cotswolds to Teddington on the outskirts of London, including the 44 locks. www.environment-agency.gov.uk/boating

The Port of London Authority manages the tidal section of the River Thames, keeping leisure and commercial users safe, and protecting and enhancing the environment and promoting the use of the river for travel and trade. www.pla.co.uk

For your chance to win one of six bottles of champagne and to register for the 2013-14 Cruising Guide*, visit www.britishmarine.co.uk/cruisingguide

DO

- ✓ DO help to make the river an enjoyable and pleasant place to be.
- ✓ DO move up as far as possible in locks and waiting areas.
- ✓ DO be prepared to let other boats moor alongside you in busy locations whenever possible and do so as a matter of course if travelling in company.
- ✓ DO be courteous to other river users and to lock staff treat others as you would like to be treated yourself.
- ✓ DO slow down when passing moored craft.
- ✓ DO leave lock gates and sluices set as per pedestal instructions after using locks on self-service.

- ✓ DO turn off engines when in locks
- ✓ DO check and wait for other boats in sight to arrive before closing lock gates when locks on self-service.
- ✓ DO stay alert and watchful when using locks whether manned or on self-service.
- ✓ DO assist others whenever possible remember others particularly holiday craft may not be as used to using the river as you are.
- ✓ DO keep a good lookout for other boats, particularly small craft, rowers and swimmers.
- ✓ DO bin litter responsibly or take it away with you.

DON'T

- X DON'T exceed the speed limit or create excessive wash – "LOOK BEHIND YOU".
- X DON'T leave large spaces at mooring sites. Be prepared to move to make better use of space when other boats arrive or leave.
- X DON'T create a nuisance with loud music or other noise such as prolonged running of engines or generators.

The Thames MotorBoaters Association (TMBA), is an association of owners of powered vessels registered with the Environment Agency for use on the River Thames between Lechlade and Teddington. Further information can be found on the web at **www.tmba.org.uk**. Published by, and copyright of, the Thames MotorBoaters Association 7th January 2012 Reproduction permitted 'as is' or with due acknowledgement.

For more information go to www.britishmarine.co.uk/thamesvalley



#BMFThamesValley

British Marine Federation Thames Valley Marine House, Thorpe Lea Road, Egham, Surrey TW20 8BF Tel: 01784 473377

e: thamesvalley@britishmarine.co.uk w: www.britishmarine.co.uk/thamesvalley



This publication is produced by BMF Thames Valley, a company limited by guarantee. Registered in England Number 7419653. BMF Thames Valley may issue publications from time to time for ease of reference and academic purposes in the promotion of its aims.

Whist we shall endeavour to ensure that the accuracy of the information, we do not warrant the accuracy and completeness of the material contained in the publication. We may make changes to the material, or to the products and prices described in it, at any time without notice. The material in the publication may be out of date, and we make no commitment to update such material.

GESE0312BWCP-E-E

Designed and produced by Leepeckgroup